

Viking<sup>®</sup> Non-Metallic Mag Drive Pumps

# Sealless, Non-Metallic Pumps for Crucial Liquid Containment Applications



- Universal flanges and Motor Adapters
- Standard housing mates to both DIN and ANSI flange systems
- Standard adapters mate to multiple NEMA and IEC motors

Capacity to 33 GPM (125 LPM) Pressure to 150 PSI (10 Bar) Viscosity 28 to 25,000 SSU (0.8 to 5,000 cSt) Temperature -40°F to +150°F (-40°C to +65°C)



# Viking<sup>®</sup> Reliability in a Sealless, Non-metallic Gear Pump

**CMD Mag Drive Series'** outer magnets are turned by a motor, and their magnetic force passes through the hermetically sealed canister causing the rotation of the Mag Drive's inner magnets. The inner magnets turn the drive gear shaft, which turns the driven gear, carrying the liquid from the suction to discharge port.

# **The Viking Advantages**

## **Advanced Durability**

Viking's CMD series external gear pump is made of engineered fluoropolymers with superior corrosion resistance and strength over a broad range of chemicals and temperatures. Its sealless design eliminates potential leak points, as well as the eddy current energy loss and heat rise common in metallic pumps. Fully encapsulated, self-aligning magnets use patent pending spline design allowing them to "float" on the drive shaft without inducing axial loads, extending service life.

### **Ease of Installation**

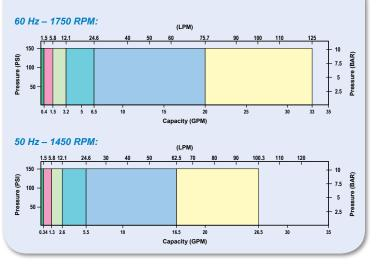
A unique, universal flange design provides easy installation to either ANSI or DIN flanged systems. The close-coupled mounting eliminates traditional alignment issues with pump and motor for quicker, easier installation. The CMD Series' modular design of magnet hub provides one drive magnet per pump size, with interchangeable adapter-hubs to fit both standard NEMA and IEC motor shafts.

## **Application Flexibility**


Viking's CMD series' non-metallic construction delivers a broad range of chemical compatibility. Its sealless design provides trouble-free performance where liquid containment is crucial to environmental requirements. This pump series is ideally suited for low-flow operation where centrifugal pumps perform inefficiently and can experience cavitation, increased radial loads and unstable flow. Designed with simple serviceability in mind, you can replace all of the typical wear components easily by removing only the front cover, maximizing uptime.

### Lower Cost of Ownership

Non-metallic construction eliminates the need for expensive alloys. Sealless design eliminates service requirements of mechanical seals and expensive seal flush systems. Advanced design utilizes fewer parts (16 fabricated parts) minimizing maintenance time and inventory requirements. Patent pending casing liner transfers wear from casing to replaceable liner, which is part of the recommended spare parts kit, to provide cost-effective, 100% renewal of CMD pump efficiency and performance for a lower total cost of ownership.



# **Performance Envelope**



# **CMD Series' Benefits**

#### Vs. Other Mag Drive Gear Pumps:

 CMD offers broad chemical resistance, enabling one pump to be used on many different liquids.

#### Vs. Non-metallic Mag Drive Centrifugal Pumps:

- CMD offers high efficiencies, reducing energy usage.
- CMD offers flow proportional to speed for chemical metering.
- CMD handles viscosities from less than 1 to 5,000 cSt, enabling use of one pump on many different liquids.

#### Vs. Diaphragm Metering Pumps:

- CMD handles entrained gases better, resulting in lower chance of vapor lock on liquids that off-gas, like sodium hypochlorite.
- CMD offers continuous flow instead of pulsating flow, to eliminate "slug" feeding of chemicals and ensure better mixing.

#### Vs. Air Operated Double Diaphragm (AODD) Pumps:

- CMD electric motor drive ensures lower energy usage than compressed air.
- · Eliminates pulsation.

# **Applications**



## **Corrosive Chemicals**




These pumps handle a broad pH range, allowing the same pump to be used for a variety of liquids. They are designed for metering liquids in process control systems as well as for simple tank-to-tank transfer. The fluoropolymer and ceramic wetted materials in these pumps are compatible with many corrosives, yet are more affordable than pumps made of Alloy 20, Alloy C, titanium and other exotic materials required to handle some highly corrosive materials.

#### **Typical Applications:**

- · Acids: Hydrochloric, Nitric, Phosphoric, Sulfuric
- · Bases: Sodium Hydroxide
- · Coagulants: Ferric Chloride
- · Disinfectants: Sodium Hypochlorite

# Model Number Key

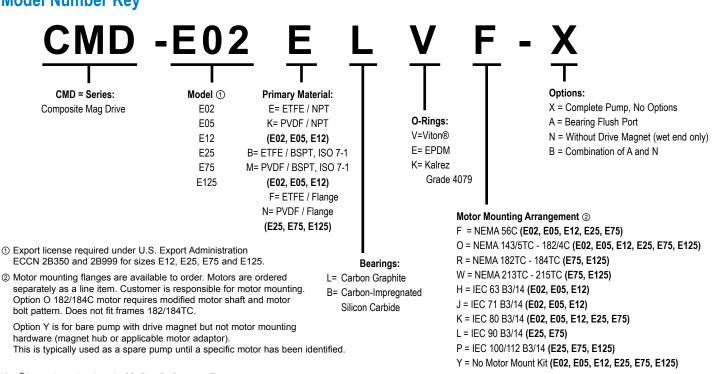
## Volatile Organic Chemicals & Flammable Liquids



These pumps use a magnetic drive system to eliminate the most common source of pump leakage and vapor emissions, the shaft seal. This helps protect employees and the environment, and it prevents infiltration of air into the pump to protect liquids that react with air or water vapor.

#### **Typical Applications:**

- Solvents: Acetone, Toluene
- Refrigerants: Freons, Ammonia
- Refined Fuels: Ethanol, Biodiesel
- · Adhesives: Cyanoacrylate, Epoxies
- · Odorants: Mercaptans, Fragrances, Aldehydes
- Organics: Formaldehyde, Vinyl Chloride Monomer



# Viking<sup>®</sup> CMD Series Gear Pump Benefits

#### Innovative Magnet System

Patent pending spline design allows the magnet to self-align on shaft with no added fasteners. Eliminates axial loading on shaft, extending pump life.

#### Heavy-Duty Bearings

Unique flow geometry generates cooling flow through canister. **Provides built-in protection against system upset, extending pump life, allowing vertical mounting.** 

#### Non-Metallic Magnet Canister

Minimizes heat rise and magnet inefficiencies due to eddy current losses found in metallic canisters. **Minimizes** heat rise to protect sensitive fluids.

#### Unique, Universal Flange

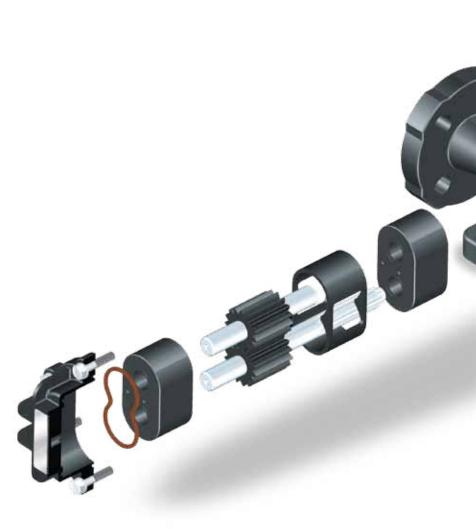
Universal flange design uses replaceable PTFE raised face flange inserts for easy installation to either ANSI or DIN flanged systems. Eliminates flange adapters, simplifying installation into virtually any system.

#### Close-Coupled Mounting

Eliminates coupling, guard, and the cost and issues associated with pump and motor alignment. **Provides quicker,** easier installation.

#### Rotatable Casing

3 smaller sizes have rotatable, motor mount casing with NEMA or IEC adapters. **Permits horizontal or vertical porting for easier installation.** 









Bi-directional pumping design eliminates cost of second pump, piping, and valving needed for loading/unloading or line stripping. **Provides application flexibility and reduces system costs.** 

#### Modular Magnet Hub and Universal Motor Adapter

One drive magnet per pump size, with inter-changeable adapter-hubs. **Provides** easy mating to fit either standard NEMA or IEC motors.

#### Broad Chemical Compatibility

CMD Series' wetted components are made of Engineered Fluoropolymers, Ceramic and Carbon Graphite or Silicon with excellent corrosion resistance and strength over a broad range of chemicals and temperatures. Enhances application flexibility

#### 10 Minute Maintenance

CMD series' normal wear components can be replaced without detachment of pump from system and no special tools required. **Reduces down time and maintenance costs.** 

### Simple Design

Recommended Spare Parts Kit

Advanced non-metallic design utilizes fewer parts (16 fabricated parts) to simplify servicing. **Minimizing maintenance** requirements and inventory requirements.

#### Renewable Performance

Regain 100 % performance with the change of a recommended spare parts kit, to keep pump running optimally. **Provides cost-effective renewal of pump performance and efficiency.** 

# **Materials of Construction & Specifications**

# **CMD Gear Pump Construction**

Construction Standard	Casing / Head Carbon Reinforced ETFE	Gears Canister Carbon Reinforced PTFE Carbe		Inner Magnet Assembly ETFE Encapsulated Neodymium	Outer Magnet Assembly Nickel- Plated Steel / Neodymium	Shafts Alumina Ceramic	Bearings Carbon Graphite	O-Rings Viton®	
Optional	Carbon-Filled PVDF	N/A	Carbon- Filled PVDF	N/A	N/A	N/A	Graphite-Impregnated Silicon-Carbide, Encapsulated Viton-A, Kalrez <sup>®</sup> Grade 4079	EPDM, Kalrez <sup>®</sup>	

# **CMD Gear Pump Specifications**

	Ports	;			I00 SSU) mance									
Pump	Pump Size		Nom Capao 1450	city at	Nominal Capacity at 1750 RPM		Maximum Differential Pressure		Maximum Hydrostatic Pressure		Maximum Recommended Temperature		Approximate Shipping Weight	
Model	Туре	in.	GPM	LPM	GPM	LPM	BAR	PSI	BAR	PSI	Deg. C	Deg. F	kg.	lb.
E02	NPT ISO 7-1	1/4	0.34	1.3	0.4	1.5	10	150	14	200	65	150	2	4
E05	NPT ISO 7-1	3/8	1.3	4.9	1.5	5.8	10	150	14	200	65	150	5	9
E12	NPT ISO 7-1	3/4	2.6	10.0	3.2	12.1	10	150	14	200	65	150	6	10
E25	ANSI Flg. DIN Flg.	1	5.5	21.0	6.5	24.6	10	150	14	200	65	150	12	26
E75	ANSI Flg. DIN Flg.	1-1/2	16.5	62.5	20.0	75.0	10	150 ①	14	200	65	150	20	44
E125	ANSI Flg. DIN Flg.	1-1/2	26.5	100.0	33.0	125.0	7	100 ②	14	200	65	150	20	44

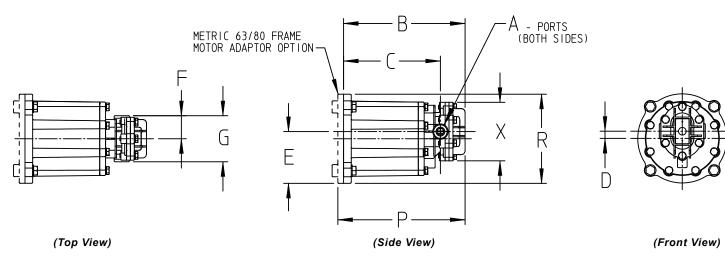
① 150 PSI / 10 BAR with Silicon Carbide bearings;

100 PSI / 7 BAR max. pressure with Carbon Graphite bearings.

2 100 PSI / 7 BAR with Silicon Carbide bearings;
 80 PSI / 5.5 BAR max. pressure with Carbon Graphite bearings.



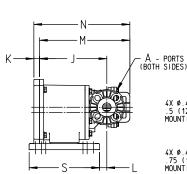
# Dimensions For E02, E05 & E12



Model		А	В	C	D	E	F	G	Р	R	X
E02	mm	1/4 Inch FNPT or ISO 7-1	183.50	154.40	6.40	80.20	34.90	69.90	193.00	147.60	76.20
EUZ	in.		7.22	6.08	0.25	3.16	1.38	2.75	7.60	5.81	3.00
E05	mm	3/8 Inch FNPT or ISO 7-1	201.20	160.30	11.90	85.60	38.10	76.20	210.70	147.60	96.80
EUS	in.		7.92	6.31	0.47	3.37	1.50	3.00	8.93	5.81	3.81
E12	mm	3/4 Inch FNPT	217.00	168.30	11.90	85.60	47.60	95.30	226.60	147.60	96.80
E12	in.	or ISO 7-1	8.54	6.63	0.47	3.37	1.88	3.75	8.93	5.81	3.81

NOTE: Pumps must be mounted to a footed motor with a face (NEMA C or Metric B34). Will accept motors with or without a foot/rigid base. Pump foot is removable.

# Dimensions For E25, E75 & E125

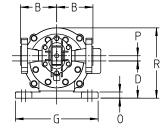


PORTS SIDES) 4X Ø.41 (10.4) X 4X Ø.41 (1

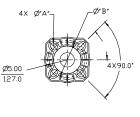
(Side View)

(Foot Plate Only)

A - Port Dimensions Dim "A" IN (mm) Dim "B" Model Flange IN (mm) ANSI 1" RF 150 LB. .62 (15.7) 3.12 (79.2) E25 DIN 20 RF 10 BAR .68 (17.3) 2.95 (75.0) DIN 25 RF 10 BAR .68 (17.3) 3.35 (85.0) ANSI 1.5" RF 150 LB. .62 (15.7) 3.88 (98.4) E75 & DIN 32 RF 10 BAR .68 (17.3) 3.94 (100.1) E125 DIN 40 RF 10 BAR .68 (17.3) 4.34 (110.1)



(Front View)



Model		В	С	D	E	F	G	J	K	L	М	N	0	Р	R	S	Т	V	X	Y	Z
E25	mm	111.10	127.00	114.30	190.50	215.90	254.00	206.40	17.50	22.20	277.10	294.6	19.10	15.90	215.90	215.90	158.8	19.00	38.10	31.7	19.00
EZO	in.	4.38	2 X 5.00	4.50	2 X 7.50	2 X 8.50	10.00	8.12	0.69	0.88	10.91	11.6	0.75	0.62	8.50	8.50	2 x 6.25	2 x .75	2 x 1.50	2 x 1.25	2 x .75
E75 &	mm	127.10	127.00	136.50	190.50	215.90	254.00	241.30	25.40	57.10	349.60	375.00	19.10	23.80	257.20	215.90	158.80	19.00	38.10	31.7	19.00
E125	in.	5.00	2 X 5.00	5.38	2 X 7.50	2 X 8.50	10.00	9.50	1.00	2.25	13.77	14.77	0.75	0.93	10.12	8.50	2 x 6.25	2 x .75	2 x 1.50	2 x 1.25	2 x .75

NOTE: Pumps must be mounted to a motor with a face (NEMA C or Metric B34). Will accept motors with or without a foot/rigid base. Pump foot is removable.



# Leader in Positive Displacement Pumping Solutions.

# **Innovation and Experience**

Viking Pump has been a pump industry leader and innovator since its founding in 1911. We continue to build on our ever growing experience delivering innovative new pumping solutions, including custom designs, to thousands of customers who use Viking pumps in some of the world's toughest applications.

# **Broad Performance Range**

Capacity: 0.5 to 360 M<sup>3</sup>/Hr (0.1 to 1,600 GPM) Pressure: 0 to 172 Bar (0 to 2,500 PSI) Temperature: -84°C to 370°C (-120°F to 700°F) Viscosity: 0.5 to 1,000,000 cSt (28 to 4,500,000 SSU)

# **Ultimate in Sealing Solutions**

Viking's offering of packing, component mechanical seals, cartridge seals and sealless Mag Drive technology provides the best choices for sealing flexibility needed to provide your application a customized sealing solution every time - saving you money, time and unplanned downtime.

# Material Options Matched to Application

Viking's dedicated iron and alloys foundries provide pump construction materials from cast iron to Alloy C. Application-specific materials of construction extend a pump's life significantly, while reducing maintenance and unplanned downtime, enabling increased production and a better bottom line.

# **Liquid Integrity Protection**

Viking has developed multiple positive displacement pump principles to protect shear-sensitive liquids, and low-shear options to prevent damage to fibers, polymers and solids. Full-jacketing options provide precise temperature control throughout the pump. The Viking Mag Drive<sup>®</sup> and other seal options prevent fluid contact with air, assuring liquid integrity.

## Local Applications and Engineering Support

Over 245 Authorized Viking Pump Distributors in 68 countries provide local application support and service. They are backed by Viking Application Engineers and Viking Region Managers strategically located around the world.

# **Quality Manufacturing**

Viking uses ISO9001-2008, Six-Sigma, and Lean/Kaizen in its worldwide manufacturing and assembly processes to remove waste, reduce development costs, and deliver superior products. Dedicated Viking foundries and manufacturing facilities utilize state-ofthe-art CNC equipment to assure unmatched quality is built into every pump.

# **Custom Designed Solutions**

Viking has provided custom designed pumps to end-users and OEMs since its first pump in 1911, when Viking invented the gear-withina-gear pumping principle to remove water from a rock quarry. Today, enabled by Viking's engineering staff, extensive applications experience and in-house foundries, more than 20% of Viking's sales are new designs or pump designs derived from one of our 40,000 active configurations. Whether you are an enduser or an OEM, Viking can provide custom designed pumping solutions to meet your specific needs.



### For more information, contact your local Authorized Viking Pump Distributor or contact Viking at:

#### VIKING PUMP, INC.

A Unit of IDEX Corporation 406 State Street Cedar Falls, Iowa 50613 U.S.A. Phone: (319) 266-1741 Fax: (319) 273-8157 Email: info.viking@idexcorp.com www.vikingpump.com

#### CANADA

Windsor, Ontario Phone: (519) 256-5438 Fax: (519) 256-5070 www.vikingpumpcanada.com

#### EUROPE

Shannon, Ireland Phone: +353 (61) 471933 Fax: +353 (61) 475046 www.vikingpumpeurope.co.uk

#### LATIN AMERICA Mexico D.F., C.P.

Phone: +52 (55) 5255-1357 Fax: +52 (55) 5255-1356

#### **Brazil - Sao Paulo** Phone: +55 (19) 3871-3500 Fax: +55 (19) 3871-6400

India - Mumbai Phone: +91-22-66780049/53 Fax: +91-9820334270 www.idexfmt-asia.com

ASIA-PACIFIC GROUP

Phone: +65-6763-6633

www.idexfmt-asia.com

Phone: +86-21-5241-5599

Phone: +86-10-6566-9090

Phone: +86-20-3886-6156

Fax: +86-20-3886-2776

www.idexfmt-asia.com

Fax: +86-10-6567-5152

www.idexfmt-asia.com

China - Guangzhou

Fax: +86-21-5241-8339

www.idexfmt-asia.com

Fax: +65-6764-4020

China - Shanghai

China - Beiiing

Singapore

#### ASIA-PACIFIC GROUP

China - Chengdu Phone: +86-28-86767458 Fax: +86-28-86767468 www.idexfmt-asia.com

**China - Suzhou** Phone: +86-512-62833000 Fax: +86-512-62833010 www.idexfmt-asia.com

#### Korea - Seoul Phone: +82-19-9134-1110 Fax: +82-2-556-0788 www.idexfmt-asia.com

Australia & New Zealand Phone: +61 0 4577 4534 Fax: +61 0 448 480 640 www.idexfmt-asia.com

#### MIDDLE EAST

IDEX Middle East FZE **Dubai, UAE** Phone: +971-4-299-1095/1097 Fax: +971-4-299-1069 www.idexfmt-asia.com