

# Increase Safety and Uptime While Reducing Costs

## **Equipment Solutions**

At Chesterton® we strive to be more than suppliers; we pride ourselves on becoming partners with our customers to provide sealing solutions to improve reliability, safety, and compliance. With a combination of best-in-class sealing products and our deep product and industry knowledge, Chesterton has all the tools needed to select and install the right product for your needs. Our global presence with local service means that our expertise will always be available and responsive to your needs. Our wide and deep range of products ensures that we'll have a solution—whether you're sealing water, heavy hydrocarbons, or aggressive acids and bases.

#### **Advantages**

- Engineered valve packing solutions for maximum reliability
- Achieve valve fugitive emissions sealing compliance
- World-class testing to verify performance
- Engineered solutions for critical flanges
- Vast, in-field experience with live loading valves and flanges
- Diverse product portfolio to provide total stationary equipment solutions



#### **Packing**

Our advanced packing uses the latest in fiber, lubricant, and braiding technology to deliver superior leakage control. Our fibers are individually coated with lubricant before braiding, thus eliminating wicking and providing superior blocking for longer, leak-free performance and lower life-cycle costs for your valves and pumps.

With a state-of-the-art valve testing facility Chesterton conducts both API and ISO test protocols, and provides a wide range of services to many valve manufacturers. With the ability to simulate many critical applications, we can help you choose the right valve and packing for your needs.

#### Gaskets

Many factors must be considered when choosing the proper gasket for an application including safety, temperature, pressure, the media to be sealed, equipment conditions, versatility of the product, and cost. Chesterton's wide range of gasket products means that we can address flange sealing needs from water to critical high-temperature, high-pressure process conditions.

#### Live Loading

Chesterton's Live Loading technology is an engineered solution to your specific equipment and process conditions for valve packing, pump packing, and bolted gasketed joints that are subject to mechanical shock, pressure surges, and/or thermal expansion and contraction. Chesterton was the first company to successfully apply Live Loading technology, and we have a vast amount of in-field experience providing solutions to keep valves and flanges leak-free despite harsh or variable process conditions.

When dealing with critical equipment, whether due to safety, process-critical equipment, or regulatory compliance, having a team of experts with the right tools is vital.

#### **TABLE OF CONTENTS**

 Solutions for Rotating Equipment
 4 - 5

 DualPac® 2211
 6

 DualPac® 2212
 7

 329
 8

**PUMP PACKING** 

	370
	412-W 1
	425
	477-1T 1
	1725A1
	1727 1
	1730 1
	1730SC 1
	1740 1
	1760 1
	1765 1
	1830
	1830-SSP
	CMS 20002
	Stabilizer Cage2
	SuperSet™23 – 2
	ALIVE DACIVING
	ALVE PACKING
Sol	utions for Stationary Equipment26 – 2
	477-1*
	1400R™ *
	1400R™ *
	1400R™ *       2         1600       3         1601       3
	1400R™ *       2         1600       3         1601       3         1622       3
	1400R™ *       2         1600       3         1601       3         1622       3         1724™       3
	1400R™ *       2         1600       3         1601       3         1622       3         1724™       3         1724 Low E       34 - 3
	1400R™ *       2         1600       3         1601       3         1622       3         1724™       3         1724 Low E       34 - 3         1726       3
	1400R™ *       2         1600       3         1601       3         1622       3         1724™       3         1724 Low E       34 - 3
	1400R™ *       2         1600       3         1601       3         1622       3         1724™       3         1724 Low E       34 - 3         1726       3
	1400R™ *       2         1600       3         1601       3         1622       3         1724™       3         1724 Low E       34 – 3         1726       3         GraphMax™ *       3
	1400R™ *       2         1600       3         1601       3         1622       3         1724™       3         1724 Low E       34 – 3         1726       3         GraphMax™ *       3         5800       3
	1400R™ *       2         1600       3         1601       3         1622       3         1724™       3         1724 Low E       34 – 3         1726       3         GraphMax™ *       3         5800       3         5800E       3         5800T       4         5900       4
Val	1400R™ *
Val	1400R™ *       2         1600       3         1601       3         1622       3         1724™       3         1724 Low E       34 – 3         1726       3         GraphMax™ *       3         5800       3         5800E       3         5800T       4         5900       4
Val	1400R™ *
	1400R™ *
	1400R™ *

GASKETS
Flange Sealing Solutions48 – 49
Rubber Sheet Gaskets
10050
11950
122NN51
124 52
35952
PTFE Gaskets
ECS-B53
ECS-T53
ECS-W53
18454
185 Joint Sealant55
Graphite Sheet Gaskets
45956
19957
Semi Metal Gaskets
Steel Trap™58
Camprofile58
Spiral Wound58
Compressed Non-Asbestos Gaskets
45059
19560
45561
45762
Flange Springs
550062
5505H62
Manway Sealing63
Heat Exchanger Sealing63
TOOLS
174 Packing Knife64
176 Tamping Tools64
178 Ring Packing Cutter64
179 Gasket Cutter and Accessories64
242 Stiff Packing Extractors65
253 Flexible Packing Extractors65
Sure-Cut Packing Cutter65
Water Jet Packing Extractor65
CMS 2000 Delivery Systems66
PRODUCTS BY INDUSTRY

Products by Industry......67 – 71



# Chesterton<sup>®</sup> Solutions for Rotating Equipment

Whether advanced shaft sealing, gearbox protection, or protective coatings, Chesterton provides the total solution for improved pump reliability.



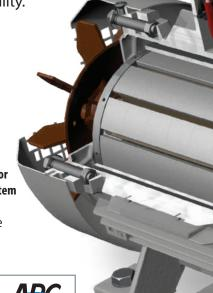
Advance Lubrication
Technology

Chesterton's QBT technology. Extends bearing life. Resists wear, load and corrosion.



Automatic Microprocessor Controlled Dispensing System

Delivers precise volumes of lubricant. Simple to use and install.







Machinable Composite
Rebuild and protect
worn shafts



Industrial Coatings
For Concrete & Metals
Protect pump base plate,
frame and pump base



Polymer Labyrinth Seal Labyrinth seal for pumps, motors, and gearboxes

#### Other Maintenance and Repair Products



Cold Galvanizing Compound
Micronized particles of pure

Micronized particles of pure zinc protects against Galvanic Corrosion. Use on bolting, weld seams and supports.



Anti-seize

Protect against rust and seizure bolts as well as prevent fretting and corrosion while securing bearings



Thread Sealing

High performance PTFE tapes and paste



Gasketing

Make any size gasket with Moldable Polymer Gasketing



4 Bearing Protection Protect the bearing housing with high performance bearing seal



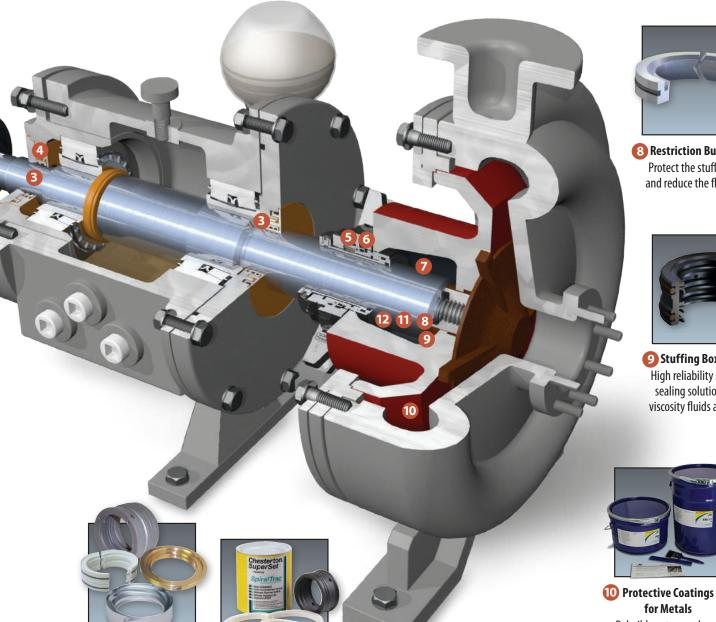
5 Split Seals Superior performance with easy installation



**6** Cartridge Seals Upgrade seal performance with Single Cassette Seals or S20 Dual



Pump Packing Reduce maintenance costs and sleeve wear



**12** Environmental Controls Reduce abrasive particles in the stuffing box and extend seal and packing life



**111** SuperSet™ Upgrade to the enhanced packing system to extend equipment life



8 Restriction Bushings Protect the stuffing box and reduce the flush rate



Stuffing Box Sealing High reliability stuffing box sealing solutions for high viscosity fluids and powders



Rebuild, restore and coat impeller vanes and volute

# DualPac® 2211

#### Severe Slurry Packing

By inventing a new braiding process, Chesterton has successfully combined ePTFE and aramid fibers in a unique configuration, thus allowing low-friction fibers to seal the shaft and resilient fibers to provide strength and anti-extrusion benefits. Combined in this way, DualPac 2211 provides all of the performance advantages of ePTFE and aramid without the compromises of traditional mixed fibers packing.

Technical Data	
Material	ePTFE and aramid
Applications	For use in ore slurries, mineral handling, dewatering tailing pumps, and other slurry processing applications.
Pressure Limit	20 bar g (300 psig)
Shaft Speed	10 m/s (2000 fpm)
Temperature Limit	260°C (500°F)
Chemical Resistance	pH 3 – 11

DualPac® 2211 Ordering Information				
Size		Packaged ± 10%		Item
mm	Inch	kg	lbs	Number
8.0	5/16	0.908	2	394368
9.5	3/8	0.908	2	382074
		2.270	5	382075
		4.540	10	382076
10.0	_	0.908	2	382077
		2.270	5	382078
11.1	7/16	0.908	2	382079
		2.270	5	382080
12.0	-	0.908	2	382081
		2.270	5	382082
12.7	1/2	0.908	2	382083
		2.270	5	382084
		4.540	10	382085
14.0	-	4.540	10	382092
14.3	9/16	2.270	5	382086
		4.540	10	382087
15.9	5/8	4.540	10	382088
17.5	11/16	4.540	10	382089
19.0	3/4	4.540	10	382090
20.0	-	4.540	10	382091
20.6	13/16	4.540	10	382073
22.2	7/8	4.540	10	382093
24	15/16	4.540	10	382094
25.4	1	4.540	10	382095



### DualPac® Technology

- Significantly longer packing life achieved using patented DualPac® braiding technology
- Multiple configurations to eliminate the need for end rings
- Exclusive design using DualPac Technology




# DualPac® 2212

#### High Performance Multi-Purpose Packing

Chesterton® DualPac 2212 is built with our patented DualPac technology that combines a burn-resistant material on the packing's shaft side with a highly resilient outer fiber. This formulation creates a unique, long-lasting packing that expands easily under gland load which keeps the packing internally loaded against the rotating member while, at the same time, resisting burning and shaft scoring. DualPac 2212 gives users peace of mind in the toughest sealing applications.

Technical Data	
Material	Synthetic fibers with lubricants and blocking agents
Applications	Demanding rotating equipment such as agitators, mixers, stock pumps, sludge pumps, slurry pumps, and process pumps.
Pressure Limit	35 bar g (500 psig)
Shaft Speed	10 m/s (2000 fpm)
Temperature Limit	260°C (500°F)
Chemical Resistance	pH 3–11

DualPac® 2212 Ordering Information				
Size		Packaged ± 10%		ltem
mm	Inch	kg	lbs	Number
6.4	1/4	0.908	2	404539
8.0	5/16	0.908	2	404540
9.5	3/8	0.908	2	395279
		2.270	5	395280
		4.540	10	395281
10.0	-	0.908	2	395282
		4.540	5	395283
11.1	7/16	0.908	2	395284
		2.270	5	395285
12.0	-	0.908	2	395286
		2.270	5	395287
12.7	1/2	0.908	2	395288
		2.270	5	395289
		4.540	10	395290
14.0	-	4.540	10	395291
14.3	9/16	2.270	5	395292
		4.540	10	395293
16	5/8	4.540	10	395295
17.5	11/16	4.540	10	395296
19.0	3/4	4.540	10	395297
20.0	_	4.540	10	395298
20.6	13/16	4.540	10	395299
22.2	7/8	4.540	10	395300
24	15/16	4.540	10	395301
25.4	1	4.540	10	395303



### DualPac® Technology

#### Increase your pump packing performance with DualPac 2212

- Heat-resistant fibers will not burn up at higher shaft speeds
- High-pressure capabilities
- Non-staining
- Superior sealing and extrusion resistance in one packing
- Lower power consumption than traditional packing
- User-friendly: easy to cut, install, and maintain

#### DualPac Technology Advantages

- Significantly fewer gland adjustments than traditional packing
- Simplifies your inventory: you can use the same packing for end rings and sealing rings
- Better utilization of gland load in sealing configuration
- Minimizes shaft scoring
- Requires less overall maintenance



#### Stern-Lon™ Flax Packing

Chesterton 329 is square-plait braided to provide an unusually flexible, formable packing. The base fiber in Stern-Lon is a long-fibered, roved flax of the highest quality. The packing is graphite-free to avoid galvanic corrosion on shafts. 329 is first impregnated with concentrated PTFE dispersion to promote non-flowing lubricity and to retard degradation.

Technical Data	
Applications	Marine: stern tubes, rudder posts, shaft bulkhead glands, and cold water
	Pulp and Paper: jordans, claflins, hydro-finers
Pressure Limit	20 bar g (300 psig)
Shaft Speed	5 m/s (1000 fpm)
Temperature Limit	135°C (275°F)
Chemical Resistance	pH 6 – 8

329 Ordering Information				
Size		Package	Item	
mm	Inch	kg	lbs	Number
6.4	1/4	2.270	5	032973
8.0	5/16	2.270	5	032974
9.5	3/8	2.270	5	032975
		4.540	10	032981
11.0	7/16	2.270	5	032977
12.7	1/2	2.270	5	032979
		4.540	10	032983
14.0	9/16	2.270	5	032980
		4.540	10	032984
16.0	5/8	4.540	10	032985
17.5	11/16	4.540	10	032986
19.0	3/4	4.540	10	032987
20.5	13/16	4.540	10	032988
22.0	7/8	4.540	10	032989
24.0	15/16	4.540	10	032993
25.4	1	4.540	10	032994



- Suitable for stern tube and paper mill packing
- Graphite-free packing
- Square braid construction

#### Heat-Dissipating High Grade Carbon Yarn Packing

A premium carbon yarn heat-dissipating pump packing for maximum plant-wide reliability.

Technical Data	
Material	High quality carbon yarn incorporated with particles of pure graphite, high-temperature tolerant oils, and molybdenum disulfide
Applications	Pulpers, stock pumps, agitators, fan pumps, vacuum pumps, condensate pumps, screw feeders, and refiners
Pressure Limit	35 bar g (500 psig)
Shaft Speed	18 m/s (3600 fpm)
Temperature Limit	315°C (600°F) steam
Chemical Resistance	pH 0 – 14 except oleum, fuming nitric acid, aqua regia and fluorine

Note: Can be certified to less than 200 ppm leachable chloride. Consult factory for specific chemical assay.

370 Ordering Information					
Size		Packaged ± 10%		Item	
mm	Inch	kg	lbs	Number	
3.2	1/8	0.908	2	037060	
4.7	3/16	0.908	2	037062	
6.0	-	0.908	2	037063	
6.4	1/4	0.908	2	037064	
		2.270	5	037073	
8.0	5/16	0.908	2	037065	
		2.270	5	037074	
9.5	3/8	0.908	2	037066	
		2.270	5	037075	
		4.540	10	037081	
10.0	-	0.908	2	037067	
		2.270	5	037076	
11.0	7/16	0.908	2	037068	
		2.270	5	037077	
12.0	-	2.270	5	037078	
12.7	1/2	0.908	2	037070	
		2.270	5	037079	
		4.540	10	037083	
14.0	9/16	2.270	5	037080	
16.0	5/8	4.540	10	037085	
17.5	11/16	4.540	10	037086	
19.0	3/4	4.540	10	037087	
22.0	7/8	4.540	10	037089	
25.4	1	4.540	10	037094	
38.0	1-1/2	4.540	10	037022	



- For high-temperature seal conditions
- Fast break-in
- Controls leakage with minimal friction
- Reduced leakage and flushing
- PTFE-free

 $\mathsf{ARG}^{\scriptscriptstyle\mathsf{TM}}$  is a trademark of American Refining Group, Inc.



## 412-W

#### **Multi-Service Packing**

Chesterton 412-W combines a newly developed synthetic composite yarn with a specially formulated break-in lubricant. Continuous filament center provides ten times the tensile strength of typical packing fibers. Fibrous covering enables 412-W to absorb twice the PTFE blocking agents of conventional packings. Chesterton interbraid construction helps prevent migration of blocking agents so that 412-W maintains density to inhibit wicking throughout its service life. 412-W also incorporates a purified colloidal lubricant to prevent failure at start-up and maintain continuous lubrication throughout the break-in process.

Technical Data	
Applications	Mild acid and alkali services, knife gate valves due to superior conformability, paper mills, stock pumps, wastewater and sewage plants, municipal water plants, mining, slurry applications, oil field service, and drilling mud pumps
Pressure Limit	17 bar g (250 psig)
Shaft Speed	10 m/s (2000 fpm)
Temperature Limit	240°C (450°F)
Chemical Resistance	pH 4 – 10

412-W Ordering Information				
Size		Packaged ± 10%		Item
mm	Inch	kg	lbs	Number
3.2	1/8	0.908	2	004127
4.7	3/16	0.908	2	004129
6.0	_	0.908	2	004131
6.4	1/4	0.908	2	004101
		2.270	5	004102
8.0	5/16	0.908	2	004105
		2.270	5	004106
9.5	3/8	2.270	5	004108
		4.540	10	004109
10.0	_	0.908	2	004133
		2.270	5	004134
11.0	7/16	2.270	5	004112
12.0	_	0.908	2	004136
		2.270	5	004137
12.7	1/2	2.270	5	004114
		4.540	10	004115
14.0	9/16	2.270	5	004139
		4.540	10	004140
16.0	5/8	4.540	10	004117
17.5	11/16	4.540	10	004142
19.0	3/4	4.540	10	004119
20.5	13/16	4.540	10	004144
22.0	7/8	4.540	10	004121
24.0	15/16	4.540	10	004146
25.4	1	4.540	10	004123



- Pure white packing constructed of exclusive ARG™
- Unique inorganic blocking agent stops gas/liquid penetration into the synthetic yarn
- Superior tensile strength for durability and extrusion resistance
- Unique fibrous structure holds twice the PTFE blocking agent of traditional fibers



#### **Economical Food Processing Packing**

Manufactured using a virgin PTFE filament and a white oil lubricant. Complies with the USDA and FDA requirements for minimal food contact carbon resins.

PTFE filament with white oil lubricant
All types of equipment in the food processing and handling industry such as: valves, cookers, blenders, agitators, pumps, and mixers
14 bar g (200 psig)
6 m/s (1200 fpm)
230°C (450°F)
pH 0 – 14

425 Ordering In	formation			
Size		Packaged ± 10%		Item
mm	Inch	kg	lbs	Number
4.7	3/16	0,908	2	042514
6.4	1/4	0.908	2	042515
		2.270	5	042516
8.0	5/16	0.908	2	042517
		2.270	5	042518
9.5	3/8	0.908	2	042519
		2.270	5	042520
10.0	_	0.908	2	042550
		2.270	5	042551
11.0	7/16	2.270	5	042552
12.0	_	These siz	es are available upor	request.
12.7	1/2	0.908	2	042553
		2.270	5	042554
		4.540	10	042555
14.0	9/16	2.270	5	042556
16.0	5/8	4.540	10	042557
19.0	3/4	4.540	10	042558
22.0	7/8	4.540	10	042559
25.4	1	These siz	es are available upor	request.



- Meets USDA requirements
- Meets FDA requirements
   21 CFr 178.3620(a) and
   21 CFr 177.1550
- For use in valves, pumps, and other rotating equipment


## 477-1T

#### **Chemically-Resistant Carbon Yarn Packing**

Chesterton 477-1T is a tough, yet pliable, continuous filament carbon yarn packing impregnated throughout with PTFE to provide a non-contaminating, non-staining carbon yarn packing. Developed for tough applications in the pulp and paper industry. The 477-1T is specially designed to be used in both stationary and rotary applications including high-pressure feeders, pre-steaming vessels, and applications that are moving abrasive slurries. This packing's combined force of carbon yarn and PTFE dispersions increases its chemical resistance against strong caustic and acid mediums.

Technical Data	
Applications	For use in pulp and paper, pre-steaming vessels, high and low pressure feeders, grinding stone, hydropulpers, agitators, and mixers
Pressure Limit	14 bar g (200 psig)
Shaft Speed	10 m/s (2000 fpm); 15 m/s (3000 fpm) When used as a bottom anti-extrusion ring with 1400R
Temperature Limit	260°C (500°F)
Chemical Resistance	pH 0 – 14 except strong oxidizers

177-1T Orderin	g Information			
Size		Package	ed ± 10%	ltem
mm	Inch	kg	lbs	Number
3.2	1/8	0.908	2	004346
4.7	3/16	0.908	2	004348
6.0	_	0.908	2	004349
6.4	1/4	0.908	2	004350
		2.270	5	004351
8.0	5/16	0.908	2	004352
		2.270	5	004353
9.5	3/8	0.908	2	004354
		2.270	5	004355
		4.540	10	004356
10.0	_	0.908	2	004357
		2.270	5	004358
11.0	7/16	0.908	2	004359
		2.270	5	004392
12.0	_	0.908	2	004395
		2.270	5	004396
12.7	1/2	0.908	2	004397
		2.270	5	004399
		4.540	10	004413
14.0	9/16	2.270	5	004415
		4.540	10	004417
16.0	5/8	4.540	10	004418
17.5	11/16	4.540	10	004446
19.0	3/4	4.540	10	004447
20.5	13/16	4.540	10	004448
22.0	7/8	4.540	10	004449
24.0	15/16	4.540	10	004450
25.4	1	4.540	10	004451



- Non-contaminating, non-staining carbon yarn packing
- Unique inorganic blocking agent stops gas/liquid penetration
- Molybdenum-based corrosion inhibitor resists stem pitting



## 1725A

#### **Food Process Packing**

A premium, expanded PTFE yarn with a specially designed lubricant to provide superior sealing capability in rotating equipment. Meets FDA, USDA, and NSF requirements for packing.

Technical Data	
Material	Expanded PTFE yarn
Applications	Chemical- and food-grade rotating equipment except for strong oxidizers and molten alkali metals
Pressure Limit	22 bar g (325 psig)
Shaft Speed	9 m/s (1800 fpm)
Temperature Limit	-29°C – 232°C (-20°F – 450°F)
Chemical Resistance	pH 0 – 14

1725A Ordering Information				
Size		Packaged ± 10%		Item
mm	Inch	kg	lbs	Number
6.4	1/4	0.908	2	041020
		2.270	5	041027
8.0	5/16	0.908	2	041029
		2.270	5	041030
9.5	3/8	0.908	2	041031
		2.270	5	041033
10.0	-	0.908	2	041038
		2.270	5	041044
11.0	7/16	2.270	5	041046
12.0	-	2.270	5	041048
12.7	1/2	0.908	2	041049
		2.270	5	041050
		4.540	10	041051
14.0	9/16	2.270	5	041052
16.0	5/8	4.540	10	041053
19.0	3/4	4.540	10	041074
20.5	13/16	4.540	10	041075
22.0	7/8	4.540	10	041076
25.4	1	4.540	10	041078



- Meets USDA requirements for minimal food contact
- Meets FDA requirements
   21 CFR 178.3297, 21 CFR
   177.2800, 21 CFR 177.1550
- Approved by NSF/ANSI and ACS standards for use in drinking water systems
- Completely inert to most materials
- Handles high shaft speeds

#### Multi-Lon™ Pump Packing

Chesterton's 1727 Multi-Lon is a synthetic packing for general service pump applications. Multi-Lon consists of interbraided, continuous, synthetic thermoset fibers immunized with PTFE lubricant and a special silicone-free, break-in, sacrificial lubricant. Unlike many synthetic yarns, it does not cause severe scoring. 1727 does not cause electrolytic pitting like carbon or graphite yarns. It also does not have the shaft speed limitations or the elongation/extrusion problems often associated with PTFE fiber yarns.

Technical Data	
Applications	Water, steam, and chemical pump applications in pulp, paper, and chemical plants
Pressure Limit	15 bar g (200 psig)
Shaft Speed	10 m/s (2000 fpm)
Temperature Limit	255°C (488°F) non-oxidizing
Chemical Resistance	pH 1 – 13 unaffected by non-oxidizing acids, dilute bases, organic solvents. Should not be used in concentrated or hot sulfuric (> 60%), or nitric acids (>10%), or strong bases.

1727 Ordering Information				
Si	Size		ed ± 10%	Item
mm	Inch	kg	lbs	Number
3.2	1/8	0.908	2	009260
4.0	-	0.908	2	009261
4.7	3/16	0.908	2	009262
6.0	-	0.908	2	009263
6.4	1/4	0.908	2	009264
		2.270	5	009273
8.0	5/16	0.908	2	009265
		2.270	5	009274
9.5	3/8	2.270	5	009275
		4.540	10	009281
10.0	-	0.908	2	009267
		2.270	5	009276
11.0	7/16	2.270	5	009277
12.0	-	0.908	2	009269
		2.270	5	009278
12.7	1/2	2.270	5	009279
		4.540	10	009283
14.0	9/16	4.540	5	009280
		4.540	10	009284
16.0	5/8	4.540	10	009285
17.5	11/16	4.540	10	009286
19.0	3/4	4.540	10	009287
20.5	13/16	4.540	10	009288
22.0	7/8	4.540	10	009289
24.0	15/16	4.540	10	009293
25.4	1	4.540	10	009294



- High chemical resistance
- Long-wearing for fewer repacks
- Non-staining; protects product quality
- Non-hardening for fewer adjustments
- Non-abrasive; less sleeve wear
- Non-pitting; saves shafts

#### Glaze-Resistant General Service Packing

A superior, user-friendly, pump packing that drastically reduces the chance of glazing the packing and damaging the shafts.

Technical Data	
Material	Heat-resistant fibers with lubricants and blocking agents
Applications	Black liquor pumps, chemical pumps, agitators
Pressure Limit	28 bar g (400 psig)
Shaft Speed	10 m/s (2000 fpm)
Temperature Limit	290°C (550°F)
Chemical Resistance	pH 1 – 13

1730 Ordering Information				
Size		Packaged ± 10%		Item
mm	Inch	kg	lbs	Number
6.0	_	0.908	2	000637
6.4	1/4	0.908	2	000638
		2.270	5	000691
8.0	5/16	0.908	2	000692
		2.270	5	000693
9.5	3/8	2.270	5	000694
		4.540	10	000695
10.0	_	0.908	2	000696
		2.270	5	000697
11.0	7/16	2.270	5	000698
12.0	_	0.908	2	000702
		2.270	5	000703
12.7	1/2	2.270	5	000704
		4.540	10	000705
14.0	9/16	2.270	5	000706
		4.540	10	000932
16.0	5/8	4.540	10	000933
17.5	11/16	4.540	10	000934
19.0	3/4	4.540	10	000935
20.5	13/16	4.540	10	001182
22.0	7/8	4.540	10	001183
25.4	1	4.540	10	001184



- Easy and fast break-in
- Abrasion-resistant, while non-scoring
- Good chemical resistance
- Glaze-resistant
- User-friendly



# 1730SC

#### Silicone Core Packing

Chesterton 1730SC packing combines a resilient, silicone rubber core with the heat-resistant fiber of Chesterton's 1730.

Technical Data	
Material	Thermoset fibers with lubricants and blocking agents
Applications	Agitators, mixers, blenders, washers, and pulpers
Pressure Limit	28 bar g (400 psig)
Shaft Speed	10 m/s (2000 fpm)
Temperature Limit	230°C (450°F)
Chemical Resistance	pH 2 – 12

1730SC Ordering Information				
Size		Packaged ± 5%		Item
mm	Inch	kg	lbs	Number
9.5	3/8	2.270	5	003437
		4.540	10	003576
10.0	-	0.908	2	003577
		2.270	5	003601
11.0	7/16	2.270	5	003659
12.0	-	0.908	2	003660
		2.270	5	003661
12.7	1/2	2.270	5	003897
		4.540	10	003983
14.0	9/16	2.270	5	003984
		4.540	10	003985
16.0	5/8	4.540	10	003986
17.5	11/16	4.540	10	004059
19.0	3/4	4.540	10	004255
20.5	13/16	4.540	10	004256
22.0	7/8	4.540	10	004272
25.4	1	4.540	10	004276



- Rugged, easy-to-use, general service packing
- Withstands radial shaft motion and vibration
- Handles shaft/bore eccentricity

#### Interbraid, Anti-Extrusion Packing for Slurry Applications

Chesterton 1740 is an interbraided packing using aramid fiber yarn with PTFE and other lubricants. Each strand of yarn has been individually coated in order to dissipate heat. 1740 can be installed as full sets to offer combined resistance to pressure, temperature, chemicals, and wear. 1740 braided packing is also used as back-up rings for added extrusion resistance in abrasive applications.

Technical Data	
Applications	Shafts, rods, valves, expansion joints against water, steam, solvents, mild acids, alkalies, and oils
Pressure Limit	20 bar g (300 psig)
Shaft Speed	10 m/s (2000 fpm; 6000 psig)
Temperature Limit	260°C (500°F)
Chemical Resistance	pH 3 –11

1740 Ordering -				
Size		Packaged ± 10%		Item
mm	Inch	kg	lbs	Number
3.2	1/8	0.908	2	004360
4.0	-	0.908	2	004361
4.7	3/16	0.908	2	004362
6.0	-	0.908	2	004363
6.4	1/4	0.908	2	004364
		2.270	5	004373
8.0	5/16	0.908	2	004365
		2.270	5	004374
9.5	3/8	0.908	2	004366
		2.270	5	004375
		4.540	10	004381
10.0	-	0.908	2	004367
		2.270	5	004376
11.0	7/16	2.270	5	004377
12.0	-	0.908	2	004369
		2.270	5	004378
12.7	1/2	0.908	2	004370
		2.270	5	004379
		4.540	10	004383
14.0	9/16	2.270	5	004380
16.0	5/8	4.540	10	004385
17.5	11/16	4.540	10	004386
19.0	3/4	4.540	10	004387
20.5	13/16	4.540	10	004388
22.0	7/8	4.540	10	004389
24.0	15/16	4.540	10	004393
25.4	1	4.540	10	004394



- Excellent extrusion resistance in abrasive applications
- Non-staining, non-contaminating
- Multi-service packing



#### **Chemical Packing**

Strong and dense PTFE fiber packing for chemical applications with the heat-dissipating properties of graphite.

Technical Data				
Material	Graphite coated PTFE yarn with engineered break-in lubricants			
Applications	High shaft speed and low friction applications			
Pressure Limit	17 bar g (250 psig)			
Shaft Speed	18 m/s (3600 fpm)			
Temperature Limit	260°C (500°F)			
Chemical Resistance	pH 0 – 14			

1760 Ordering Information				
Size		Packaged ± 10%		ltem
mm	Inch	kg	lbs	Number
3.2	1/8	0.908	2	008360
4.7	3/16	0.908	2	008362
6.0	_	0.908	2	008363
6.4	1/4	0.908	2	008364
		2.270	5	008373
8.0	5/16	0.908	2	008365
		2.270	5	008374
9.5	3/8	0.908	2	008366
		2.270	5	008375
		4.540	10	008381
10.0	_	0.908	2	008367
		2.270	5	008376
11.0	7/16	0.908	2	008368
		2.270	5	008377
12.0	_	0.908	2	008369
		2.270	5	008378
12.7	1/2	0.908	2	008370
		2.270	5	008379
		4.540	10	008383
14.0	9/16	2.270	5	008380
16.0	5/8	4.540	10	008385
17.5	11/16	4.540	10	008386
19.0	3/4	4.540	10	008387
20.5	13/16	4.540	10	008388
22.0	7/8	4.540	10	008389
25.4	1	4.540	10	008394



- Dense braid ensures excellent leakage control and prevents solid embedment
- Excellent chemical resistance
- High shaft speed



#### **Chemical Pump Packing**

Chesterton 1765 is ideally suited for bleach pumps and other rotary applications requiring a white, non-staining packing. Constructed from chemically resistant, expanded PTFE material, this packing demonstrates higher speed performance capabilities than traditional PTFE materials for improved performance in a wide range of applications.

Technical Data				
Material	White expanded PTFE yarn with a special filler			
Applications	Centrifugal pumps, inline mixers, reciprocating rods and agitators, and suitable for brightening and bleaching process applications—including pumps, inline mixers, and tower agitators			
Pressure Limit	20 bar g (300 psig)			
Shaft Speed	10 m/s (2000 fpm)			
Temperature Limit	-40°C – 260°C (-40°F – 500°F)			
Chemical Resistance	pH 0 – 14 except for fluorine (F2), CIF3 and related compounds, and molten alkali metals			

1765 Ordering I	nformation			
Size		Packaged ± 10%		Item
mm	Inch	kg	lbs	Number
6.4	1/4	0.908	2	051172
		2.270	5	051173
8.0	5/16	0.908	2	051174
		2.270	5	051175
9.5	3/8	0.908	2	051176
		2.270	5	051177
10.0	-	0.908	2	051178
		2.270	5	051179
11.0	7/16	2.270	5	051180
12.0		2.270	5	051181
12.7	1/2	0.908	2	051182
		2.270	5	051183
		4.540	10	051184
14.0	9/16	2.270	5	051185
16.0	5/8	4.540	10	051186
19.0	3/4	4.540	10	051187
20.5	13/16	4.540	10	051188
22.0	7/8	4.540	10	051189
25.4	1	4.540	10	051190



- Non-staining
- Superior chemical resistance
- Low friction for improved speed capability
- Longer packing life

#### **Graphite PTFE Packing**

Chesterton 1830 is an advanced, expanded, graphite PTFE packing made up of filaments for rigid specifications. It is well-suited for use in pumps, valves, agitators, mixers, and other rotating equipment. The PTFE resin is combined with graphite and expanded by using the latest technologies, resulting in a high quality filament.

Technical Data				
Material	Expanded graphite PTFE filaments			
Applications	A wide range of applications			
Pressure Limit	22 bar g (320 psig)			
Shaft Speed	18 m/s (3600 fpm)			
Temperature Limit	260°C (500°F)			
Chemical Resistance	pH $0-14$ with exception of strong oxidizers in the $0-2$ pH range			

1830 Ordering Information				
Si	Size		Packaged ± 10%	
mm	Inch	kg	lbs	Number
4.7	3/16	0.908	2	175910
6.4	1/4	0.908	2	175911
		2.270	5	175912
8.0	5/16	0.908	2	175913
		2.270	5	175914
9.5	3/8	0.908	2	175915
		2.270	5	175916
		4.540	10	175917
10.0	_	0.908	2	175918
		2.270	5	175919
11.0	7/16	0.908	2	175920
		2.270	5	175921
12.0	_	0.908	2	175922
		2.270	5	175923
12.7	1/2	0.908	2	175924
		2.270	5	175925
		4.540	10	175926
14.0	9/16	2.270	5	175927
		4.540	10	175928
16.0	5/8	4.540	10	175929
17.5	11/16	4.540	10	175930
19.0	3/4	4.540	10	175931
20.0	_	4.540	10	175932
20.5	13/16	These sizes are available upon request.		
22.0	7/8	4.540	10	175933
24.0	15/16	4.540	10	175934
25.4	1	4.540	10	175935



- Excellent chemical resistance
- Low friction, less heat generation, and nonabrasiveness saves shafts and shaft sleeves
- Easy installation and removal
- Low leakage and long life

# 1830-SSP

#### Slurry Packing

Designed with a hybrid yarn and combining advanced, expanded, graphite PTFE yarn with carbon yarn reinforcement.

Technical Data			
Material	Carbon-reinforced, expanded, graphite PTFE		
Applications	Bauxite slurries, bottom ash slurry pumps, mineral handling slurries, tailings pumps, and other slurry processing applications		
Pressure Limit	28 bar g (400 psig)		
Shaft Speed	18 m/s (3600 fpm)		
Temperature Limit	260°C (500°F)		
Chemical Resistance	pH 0 – 14 with exception of strong oxidizers in the 0 – 2 pH range		

1830-SSP Ordering Information				
Size		Packaged ± 10%		Item
mm	Inch	kg	lbs	Number
8.0	5/16	These siz	es are available upor	request.
9.5	3/8	0.908	2	052605
		2.270	5	052606
		4.540	10	052607
10.0	_	0.908	2	052608
		2.270	5	052609
11.0	7/16	0.908	2	052610
		2.270	5	052611
12.0	_	0.908	2	052612
		2.270	5	052613
12.7	1/2	0.908	2	052614
		2.270	5	052615
		4.540	10	052616
14.0	9/16	2.270	5	052617
		4.540	10	052618
16.0	5/8	4.540	10	052619
17.5	11/16	4.540	10	052620
19.0	3/4	4.540	10	052621
20.0	_	4.540	10	052622
20.5	13/16	These sizes are available upon request.		
22.0	7/8	4.540	10	052624
24.0	15/16	4.540	10	052625
25.4	1	4.540	10	052626



- Developed to meet rigid demands of slurry sealing applications
- Excellent chemical resistance
- Low friction, less heat generation, non-abrasive, saves shafts and shaft sleeves

# **CMS 2000**

#### Injectable Packing System

Chesterton CMS 2000 Injectable Packing System is an advanced, flushless, stuffing box leakage control sealant made of high-purity, reinforced fiber. CMS 2000-FP is a specific version for food grade applications.

Technical Data				
Applications	Stock pumps, white water pumps, river water pumps, condensate pumps, water treatment pumps, and also rotating equipment applications in the food processing and handling industry			
Pressure Limit	14 bar g (200 psig) White; 7 bar g (100 psig) FP			
Shaft Speed	10 m/s (2000 fpm) White; 6 m/s (1200 fpm) FP			
Temperature Limit	205°C (400°F)			
Chemical Resistance	pH 1 – 13 White not recommended for oxidizers, fluorine, chlorine trifluoride and related compounds, and molten alkali metals. pH 0 – 14 FP			

CMS 2000 Ordering Information				
Description	Item Number			
White CMS 2000 Cartridge	001048			
White CMS 2000 Injectable 13.2 liter	001047			
White CMS 2000 Injectable 3.8 liter	001046			
CMS 2000-FP, 1 gallon pail	127533			
CMS 2000-FP, 1 quart pail	127532			



- Eliminates flush and reduces leakage to insignificant levels
- Will not score shaft sleeves
- Effective with worn, fretted sleeves
- Never disassemble to repack again

# **Stabilizer Cage**

#### Stuffing Box Accessory for the CMS 2000 Injectable Sealant

Improves the integrity and reliability of the CMS 2000 injectable stuffing box sealant in a variety of applications. The stabilizer cage is available in six different sizes and each kit includes eight rail sections that can make lengths up to 24".

Stabilizer (	Stabilizer Cage				
Cross Se	Cross Section Size		Spacer Pin Length		Den and Normalis and
mm	Inch	Quantity	mm	Inch	Item Number
10	3/8	12	31.75	1.250	001638
11	7/16	12	38.10	1.500	001639
12	1/2	12	47.75	1.880	001641
14	9/16	12	50.80	2.000	001642
16	5/8	12	57.15	2.250	001643
20	3/4	12	66.80	2.630	001662

The stabilizer cage is rated for a maximum service temperature of 110  $^{\circ}\text{C}$  (230  $^{\circ}\text{F})$ 



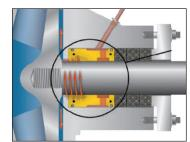




# **SuperSet**<sup>TM</sup>

#### **Enhanced Packing Sets**

Chesterton performance packing sets, in combination with the patented SpiralTrac™ version "P" Environmental Controller, can reduce flush water consumption with the addition of a restriction device while drastically increasing equipment service life. Sets can be made with the SpiralTrac "FIRST" version that can drastically lower flush water without the need of flow restriction.



Versions Available	Applications
1730 SuperSet	General service in slurries and clean fluids
1400R™ SuperSet	Worn equipment, high-speed and high temperature applications
1760 SuperSet	Highly aggressive chemical environments oxidizers in the 0 – 2 pH range
370 SuperSet	High performance, high-temperature applications
GraphMax SuperSet	High-temperature and applications needing extrusion resistance
DualPac® 2211 SuperSet	Highly aggressive slurry processing applications
DualPac® 2212 SuperSet	Highly aggressive slurry processing applications; High-pressure capabilities

Sealing Solution	Features	Applications	
High Strength, high purity carbon fiber with multi-stage lube system. Excellent leakage control, capable of near zero to zero leakage. High-speed capability.		Virtually any application. Particularly suited for high speed, high temperature applications.	
412-W SuperSet	White, synthetic yarn with high tensile strength and extrusion resistance.	Good for a wide variety of applications, in both clean products and slurries.	
477-1T SuperSet	PTFE coated carbon fiber. Excellent extrusion resistance, good leakage control, minimal consolidation and gland adjustments required, excellent chemical resistance.	Slow speed equipment. Originally designed for chemical digestion processes in the Pulp and Paper Industry.	
1400R SuperSet	Pure graphite with carbon reinforcement, excellent leakage control, capable of near zero to zero leakage, unaffected by frictional heat. Very conformable.	Virtually any application. Also suitable for use on sleeves with some wear. Good option for large, higher speed equipment.	
1730 SuperSet	White synthetic fiber, non-staining, good leakage control with minimal gland adjustments, excellent resistance to heat.	General service in slurries and clean fluids.	
1760 SuperSet	PTFE/graphite fiber. Excellent chemical resistance, good leakage control.	General service and highly aggressive chemical environments. Widely used in many industries.	
1830SSP SuperSet	Expanded graphite PTFE yarn with low leakage capabilities.	For use in bauxite slurries, bottom ash pumps, minerals handling pumps, tailings, and other slurry processes.	
GraphMax™ SuperSet	Pure graphite with carbon reinforced corners for extrusion and abrasion resistance.	Good for both clean liquids and slurries in a wide variety of industries.	
DualPac® 2211	A unique braiding technology that takes advantage of the sealability of expanded graphite PTFE and the resilience of the aramid fibers.	For use in ore slurries, mineral handling, dewatering tailing pumps, and other slurries processing applications.	
DualPac® 2212	A multi-purpose packing combining aramid fibers to create a high-pressure, burn-resistant, non-staining packing that resist extrusion and requires minimal gland adjustments.	Demanding rotating equipment such as high-pressure tailings pumps, agitators, mixers, stock pumps, sludge pumps, slurry pumps, and process pumps.	

SpiralTrac™ is a trademark of EnviroSeal Engineering Products Ltd.



- Can reduce flush water consumption with addition of flow restriction
- Increases equipment Mean Time Between Repair (MTBR)
- Can be made with the SpiralTrac™"FIRST" version that can drastically lower flush water without the need of flow restriction



SuperSet™ Product Item to Fit Ahlstrom® APP Pumps				
Bearing Unit	ID x OD x Cross Section mm	Number of Rings	Packing Type	Item Number
			1400R™	210204
			1730	210201
			1760	210202
1	40 x 60 x 10.0	2	370	210203
			477-1T	210205
			DualPac® 2211	389783
			DualPac® 2212	396940
			1400R	210210
			1730	210206
			1760	210207
2	50 x 70 x 10.0	2	370	210209
			477-1T	210211
			DualPac 2211	389784
			DualPac 2212	396941
			1400R	210215
			1730	210212
			1760	210213
3	60 x 85 x 12.5	2	370	210214
			477-1T	210216
			DualPac 2211	389785
			DualPac 2212	396942
			1400R	210221
			1730	210217
			1760	210218
4	70 x 95 x 12.5	2	370	210219
			477-1T	210222
			DualPac 2211	389786
			DualPac 2212	396943
			1400R	210227
			1730	210223
			1760	210225
5	90 x 122 x 16.0	2	370	210226
			477-1T	210228
			DualPac 2211	389787
			DualPac 2212	396944
			1400R	210233
			1730	210229
			1760	210231
6	100 x 132 x 16.0	2	370	210232
16.0	10.0		477-1T	210234
		DualPac 2211	389788	
			DualPac 2212	396945

SuperSet Product Item to Fit Ahlstrom APT Pumps				
Bearing Unit	ID x OD x Cross Section Inch	Number of Rings	Packing Type	Item Number
1	1.625 x 2.375 x 0.375	2	1400R 1730 1760 370 477-1T DualPac 2211 DualPac 2212	210239 210236 210237 210238 210241 389777 396655
2	2.000 x 2.750 x 0.375	2	1400R 1730 1760 370 477-1T DualPac 2211 DualPac 2212	210245 210242 210243 210244 210246 389778 396656
3	2.375 x 3.375 x 0.500	2	1400R 1730 1760 370 477-1T DualPac 2211 DualPac 2212	210250 210247 210248 210249 210251 389779 396657
4	2.750 x 3.750 x 0.500	2	1400R 1730 1760 370 477-1T DualPac 2211 DualPac 2212	210255 210252 210253 210254 210257 389780 396658
5	3.500 x 4.750 x 0.625	2	1400R 1730 1760 370 477-1T DualPac 2211 DualPac 2212	210262 210258 210259 210261 210263 389781 396659
6	3.937 x 5.197 x 0.625	2	1400R 1730 1760 370 477-1T DualPac 2211 DualPac 2212	210267 210264 210265 210266 210268 389782 396660

Super	SuperSet™ Product Item to Fit Warman®			
Pump Model	ID x OD x Cross Section Inch	Number of Rings	Packing Type	Item Number
			1730	210738
_			1830-SSP	212036
B Frame	1.785 x 2.435 x 0.3125	3	412-W	212055
			DualPac® 2211	396959
			DualPac® 2212	396953
			1730	210739
			1830-SSP	212040
С	2.312 x 3.064 x	3	412-W	212038
Frame	0.375	3	GraphMax™	212039
			DualPac 2211	389797
			DualPac 2212	396954
			1730	210741
			1830-SSP	212044
D	3.250 x 4.250 x	3	412-W	212042
Frame	0.500	3	GraphMax	212043
			DualPac 2211	389798
			DualPac 2212	396955
			1730	210742
			1830-SSP	212048
Е	4.000 x 5.250 x	3	412-W	212046
Frame	0.625	3	GraphMax	212047
			DualPac 2211	389799
			DualPac 2212	396956
			1730	210744
			1830-SSP	212052
F	5.125 x 6.625 x	3	412-W	212050
Frame	0.750	) 3	GraphMax	212051
			DualPac 2211	389800
			DualPac 2212	396597

SuperSet Product Item to Fit Goulds®				
Pump Model	ID x OD x Cross Section Inch	Number of Rings	Packing Type	Item Number
			1400R	210033
			1730	210030
	4 750 5 750		1760	210031
3175 L	4.750 x 5.750 x 0.500	3	370	210032
	0.500		477-1T	210034
			DualPac 2211	389789
			DualPac 2212	396946
			1400R	210028
			1730	210025
	3.750 x 4.750 x		1760	210026
3175 M	0.500	3	370	210027
			477-1T	210029
			DualPac 2211	389790
			DualPac 2212	396947
			1400R	210023
			1730	210020
	3.000 x 4.000 x		1760	210021
3175 S	0.500	3	370	210022
			477-1T	210024
			DualPac 2211	389791
			DualPac 2212	396948
			1400R	210013
			1730	210010
242417	2.125 x 2.875 x		1760	210011
3196 LT	0.375	3	370	210012
			477-1T	210014
			DualPac 2211	389792
			DualPac 2212 1400R	396949
			1730	210008 210005
			1760	210003
3196 MT	1.750 x 2.50 x	3	370	210000
3 1 90 IVII	0.375	,	477-1T	210007
			DualPac 2211	389793
			DualPac 2212	396950
			1400R	210003
			1730	210000
			1760	210001
3196 ST	1.375 x 2.00 x	3	370	210002
	0.3125		477-1T	210004
			DualPac 2211	396958
			DualPac 2212	396951
			1400R	210018
			1730	210015
			1760	210016
3196 XLT	2.500 x 3.375 x	3	370	210017
	0.4375		477-1T	210019
			DualPac 2211	389795
			DualPac 2212	396952
		<u> </u>		

# Chesterton<sup>®</sup> Solutions for Stationary Equipment



#### 1 Tools

For proper installation and removal of stem packing use tamping tools, packing cutters, and packing extractors to minimize errors and equipment damage during valve repacks.



#### **2** Gasketing

Chesterton offers a variety of **joint sealing solutions** where we apply the Best Available Technology to your critical flanged joints, to give you recommendations for your specific applications. **Form-in-place**, **compression**, and **semi-metallic gaskets** address most process flanges.



#### Thread Lubrication

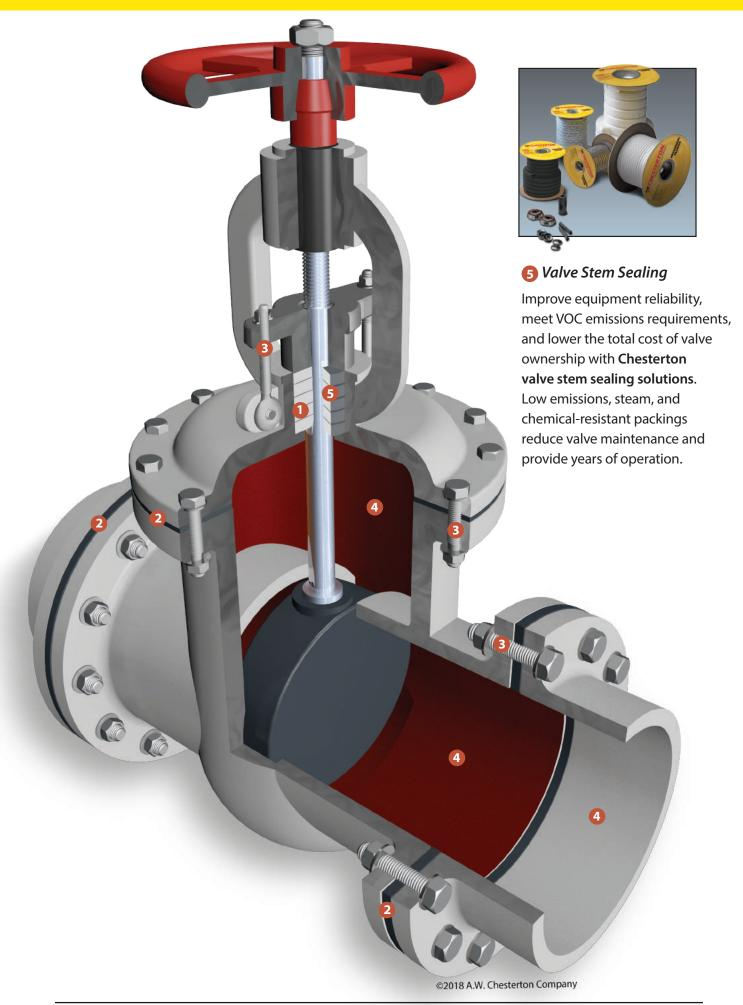
Chesterton anti-seize assists in accurate bolt load and resists bolt/nut seizeing for easy adjustment and disassembly on flanges, bonnets, and packing followers. These products achieve consistent and correct bolt tensioning.



#### 4 ARC Industrial Coatings

Rebuild, restore, and coat pipe linings, flanges, valve bodies, and discs with **ARC Industrial Coatings** to resist corrosion and/or abrasion from process media and from the effects of cavitation on valve internals.





## 477-1

#### **Carbon Fiber Packing**

A carbon yarn formulation combined with superior blocking agents for greater flexibility and sealing.

Technical Data	
Material	Low modulus carbon fiber
Applications	Pumps and valves against most solvents, gases, and other liquids
Pressure Limit	250 bar g (3600 psig) valves 14 bar g (200 psig) pumps
Shaft Speed	15 m/s (3000 fpm)
Temperature Limit	565°C (1050°F)
Chemical Resistance	pH 0 – 13 except strong oxidizers

477-1 Ordering Information				
Si	ze	Package	ed ± 10%	Item
mm	Inch	kg	lbs	Number
3.2	1/8	0.908	2	004752
4.7	3/16	0.908	2	004754
6.0	_	0.908	2	004756
6.4	1/4	0.908	2	004730
		2.270	5	004731
8.0	5/16	0.908	2	004733
		2.270	5	004734
9.5	3/8	0.908	2	004722
		2.270	5	004723
		4.540	10	004724
10.0	_	0.908	2	004758
		2.270	5	004759
11.0	7/16	0.908	2	004736
		2.270	5	004737
12.0	_	0.908	2	004782
		2.270	5	004791
12.7	1/2	0.908	2	004726
		2.270	5	004727
		4.540	10	004728
14.0	9/16	2.270	5	004739
		4.540	10	004740
16.0	5/8	4.540	10	004742
17.5	11/16	4.540	10	004744
19.0	3/4	4.540	10	004700
20.5	13/16	4.540	10	004793
22.0	7/8	4.540	10	004746
24.0	15/16	4.540	10	004796
25.4	1	4.540	10	004748



- Strong, yet pliable, continuous filament carbon yarn
- Unique inorganic blocking agent stops gas/liquid penetration
- Molybdenum-based corrosion inhibitor resists stem pitting

## **1400**R<sup>™</sup>

#### Carbon-Reinforced Graphite Tape

Chesterton 1400R is a unique, reinforced, braided, graphite tape packing with a corrosion inhibitor. The carbon yarn reinforcement is provided within the graphite tape yarn as well as the braided construction. 1400R forms a homogeneous mass under gland pressure, so that leakage is minimized in the packing set. The all-carbon/graphite set withstands higher shaft speeds while limiting shaft/stem friction. The structural carbon fiber reinforcement drastically lowers extrusion when 1400R sets are installed in valves at higher pressures. In addition to its excellent sealing capabilities in rotating equipment, 1400R is a superior valve sealing material. This dual purpose design makes it a truly universal mechanical packing.

Technical Data	
Applications	Agitators, boiler feed pumps, condensate pumps, pulpers, stock pumps, refiners, mixers, also ideal for use in steam valves
Pressure Limit	275 bar g (4000 psig) valves; 14 bar g (200 psig) pumps
Shaft Speed	20 m/s (4000 fpm)
Temperature Limit	650°C (1200°F) steam; 455°C (850°F) oxidizing atmosphere
Chemical Resistance	pH 0 – 14 except oleum, fuming nitric acid, and aqua regia

1400R Ordering Information				
Size		Package	ed ± 10%	Item
mm	Inch	kg	lbs	Number
3.2	1/8	0.908	2	000924
4.7	3/16	0.908	2	000926
6.0	_	0.908	2	000927
6.4	1/4	0.908	2	000937
		2.270	5	000941
8.0	5/16	0.908	2	001054
		2.270	5	001055
9.5	3/8	0.908	2	000943
		2.270	5	000944
		3.175	7	000946
10.0	_	0.908	2	000947
		2.270	5	000949
11.0	7/16	0.908	2	000950
		2.270	5	000952
12.0	_	0.908	2	000953
		2.270	5	000955
12.7	1/2	0.908	2	000956
		2.270	5	000958
		3.175	7	000959
14.0	9/16	2.270	5	001056
		3.175	7	001057
16.0	5/8	3.175	7	001058
17.5	11/16	3.175	7	001059
19.0	3/4	3.175	7	001071
20.5	13/16	3.175	7	001092
22.0	7/8	3,175	7	001093
24.0	15/16	3.175	7	001095
25.4	1	3.175	7	001096



- Best choice for high temperature
- Eliminates flush and effectively reduces stuffing box leakage
- Self-lubricating to reduce shaft or stem scoring and extend packing life




#### Advanced, Reinforced Exfoliated Graphite Packing

Off-the-spool nickel alloy wire mesh graphite packing with blocking agents for multi-service performance.

Technical Data	
Material	Nickel alloy wire-reinforced flexible graphite packing
Applications	Block valves, as an end ring on control valves, motor-operated valves, and sootblowers
Pressure Limit	580 bar g (8400 psig)
Temperature Limit	650°C (1200°F) steam; 455°C (850°F) oxidizing environment
Chemical Resistance	pH 0 – 14 except in strong oxidizers

1600 Ordering Information				
Si	ze	Package	ed ± 10%	Item
mm	Inch	kg	lbs	Number
3.2	1/8	0.908	2	035002
4.0	-	0.908	2	035004
4.7	3/16	0.908	2	035006
6.0	-	0.908	2	035008
6.4	1/4	0.908	2	035010
		2.270	5	035011
8.0	5/16	0.908	2	035013
		2.270	5	035014
9.5	3/8	0.908	2	035016
		2.270	5	035017
		4.540	10	035018
10.0	-	0.908	2	035020
		2.270	5	035021
11.0	7/16	0.908	2	035023
		2.270	5	035024
12.0	-	2.270	5	035026
12.7	1/2	0.908	2	035028
		2.270	5	035029
		4.540	10	035030
14.0	9/16	2.270	5	035032
		4.540	10	035033
16.0	5/8	4.540	10	035035
17.5	11/16	4.540	10	035037
19.0	3/4	4.540	10	035039
22.0	7/8	4.540	10	035041
25.4	1	4.540	10	034943



- Extreme high-pressure capability
- Remains flexible in service
- Excellent sealing in many services




#### Reinforced Graphite Steam Service Packing

An nickel alloy wire mesh graphite packing designed for the power industry for superior leakage control and high performance without PTFE lubrication.

Technical Data		
Material	Nickel alloy wire-reinforced, flexible graphite packing	
Applications	All isolation and steam valves	
Pressure Limit	345 bar g (5000 psig)	
Temperature Limit	650°C (1200°F) steam; 455°C (850°F) oxidizing environment	
Chemical Resistance	pH 0 – 14 except in strong oxidizers	

1601 Ordering Information				
Si	ze	Package	ed ± 10%	Item
mm	Inch	kg	lbs	Number
3.2	1/8	0.908	2	034902
4.0	-	0.908	2	034904
4.7	3/16	0.908	2	034906
6.0	-	0.908	2	034908
6.4	1/4	0.908	2	034910
		2.270	5	034911
8.0	5/16	0.908	2	034913
		2.270	5	034914
9.5	3/8	0.908	2	034916
		2.270	5	034917
		4.540	10	034918
10.0	-	0.908	2	034920
		2.270	5	034921
11.0	7/16	0.908	2	034923
		2.270	5	034924
12.0	-	2.270	5	034926
12.7	1/2	0.908	2	034928
		2.270	5	034929
		4.540	10	034930
14.0	9/16	2.270	5	034932
		4.540	10	034933
16.0	5/8	4.540	10	034935
17.5	11/16	4.540	10	034937
19.0	3/4	4.540	10	034939
22.0	7/8	4.540	10	034941
25.4	1	4.540	10	034943



- Proven in high-pressure, high-temperature steam service
- A corrosion inhibitor is applied to deter stem pitting
- PTFE-free

#### Low E Control Packing for Block Valves

Chesterton 1622 Low E Packing is designed to minimize valve emissions and it exceeds current emissions requirements for the refinery, petrochemical, and chemical industries. 1622 has received both the National Pollution Prevention Roundtable MVP2 and Vaaler Award for emission and pollution reduction technology.

Guaranteed\* to seal less than 100 ppm for 5 years per EPA method 21.

Technical Data	
Material	Nickel alloy wire-reinforced, flexible graphite packing with special blocking agents
Applications	Light and heavy hydrocarbons, VOCs, VHAPs, steam, and most non-oxidizing chemicals
Pressure Limit	345 bar g (5000 psig)
Temperature Limit	Max 650°C (1200°F) steam; 450°C (850°F) oxidizing atmosphere
Chemical Resistance	pH 0 – 14 except in strong oxidizers
	· · · · · · · · · · · · · · · · · · ·

1622 Ordering Information					
Cross Sec	Cross Section Size		Average Stem Diameter		Item
mm	Inch	mm	Inch	of Valves (per box)	Number
3.2	1/8		0.500	83	054700
4.7	3/16		0.625	59	054701
6.0		25		31	054702
6.4	1/4		0.875	73	054703
8.0	5/16		1.250	39	054705
9.5	3/8		1.625	22	054707
10.0		40		24	054711
11.0	7/16		2.000	14	054713
12.0		70		9	054715
12.7	1/2		2.750	8	054716
14.0	9/16		3.250	6	054719
16.0	5/8		4.000	4	054721
17.5	11/16		5.000	3	054722
19.0	3/4				
20.0		TL		labla upan ragua	c+
22.0	7/8	These sizes are available upon request.			St.
25.4	1				





- Extremely low emissions
- Fire safe to API 607
- Single spool packing
- High-pressure capability
- API 622 3rd edition tested and qualified
- API 624 tested and qualified for numerous valve OEMs
- ChevronTexaco Standard tested and passed
- Valve packing emission warranty\*
- ISO 15848-1 passed CO<sup>2</sup> at 200°C to the tightness class BH
- ISO 15848-1 passed CO<sup>2</sup> at 400°C to the tightness class BH

\*Conditions apply. Contact your sales representative for details.



#### **Advanced Materials and Construction**

Chesterton 1600, 1601, and 1622 use advanced materials and construction to achieve excellent sealing performance. Layers of graphite tape are formed into compact strands; each strand is reinforced with an a nickel alloy wire mesh covering. This combats extrusion without stem damage.

In Chesterton testing, valves packed with this advanced material were cycled 20,000 times leak-free without stem damage. These strands are square braided to form a dense, but pliable, packing and a passive corrosion inhibitor is applied to resist stem pitting. The final result is a packing that is flexible without being prone to extrusion and able to seal reliably in extreme environments.



## **1724**<sup>™</sup>

#### High Quality, Interbraided PTFE Valve Packing

Chesterton 1724 is a unique PTFE valve packing material specially treated with protective lubricants that will not harden and deteriorate in a wide range of chemical applications.

Technical Data	
Material	Non-hardening, high-grade PTFE yarn with PTFE coating
Applications	Block valves, motor operated valves, control valves
Pressure Limit	206 bar g (3000 psig)
Temperature Limit	260°C (500°F)
Chemical Resistance	pH 0 – 14

1724 Ordering Information				
Si	ze	Package	ed ± 10%	Item
mm	Inch	kg	lbs	Number
3.2	1/8	0.908	2	003260
4.0	-	0.908	2	003261
4.7	3/16	0.908	2	003262
6.0	-	0.908	2	003263
6.4	1/4	0.908	2	003264
		2.270	5	003273
8.0	5/16	0.908	2	003265
		2.270	5	003274
9.5	3/8	0.908	2	003266
		2.270	5	003275
		4.540	10	003281
10.0	-	0.908	2	003267
		2.270	5	003276
11.0	7/16	0.908	2	003268
		2.270	5	003277
12.0	-	0.908	2	003269
		2.270	5	003278
12.7	1/2	0.908	2	003270
		2.270	5	003279
		4.540	10	003283
14.0	9/16	2.270	5	003280
		4.540	10	003284
16.0	5/8	4.540	10	003285
17.5	11/16	4.540	10	003286
19.0	3/4	4.540	10	003287
20.5	13/16	4.540	10	003288
22.0	7/8	4.540	10	003289
24.0	15/16	4.540	10	003293
25.4	1	4.540	10	003294



- Non-hardening
- Treated with protective lubricants
- Extrusion-resistant
- Excellent chemical resistance

## 1724 Low E

#### **Control Valve Kits**

Chesterton's 1724 Low E Control Valve Kits are used on pneumatically actuated control valves. 1724 Low E is best suited for services where the operating temperature is a steady state with minimal thermal cycling and in applications where the stem friction from pure graphite packing is too high for the valve's actuator. The kit contains all the parts necessary to repack the valve in the field with Chesterton's Live Loading system.

The kit includes a 1724 five-ring, die-formed PTFE packing set, a pre-cut carbon spacer, pre-engineered Live Load assemblies, and new gland studs and nuts. All packing rings and spacers are cut to allow installation without removal of the valve actuator, simplifying the valve repacking procedure in the field. The Live Load assemblies are easily identifiable by their uniquely shaped outer guide and are simple to install and use.

Technical Data	
Applications	Air operated control valves, light and heavy hydrocarbon services
Temperature Limit	204°C (400°F)
Chemical Resistance	pH 0 – 14 Inert to all common chemicals except molten alkali metals, elemental fluorine, and strong oxidizers

1724 Low E Control \	1724 Low E Control Valve Kits Designed by Chesterton to Fit Valtek® Valves				
Kit Number	Nominal Size Inch	Pressure Class	ltem Number		
1	0.5 and 1	150# – 600#	336809		
2	1.5 and 2	150# – 600#	336810		
3	3	150# – 300#	336811		
4	4	150# – 300#	336812		
5	4	150# – 300#	336813		
6	3	600#	336814		
7	4	600#	336815		
8	4	600#	336816		
9	6	150#	336817		
10	6	150#	336818		
11	6	300#	336819		
12	6	300#	336820		
13	6	600#	336821		
14	6	600#	336822		
15	8	150#	336823		
16	8	300#	336824		
17	8	300#	336825		
18	8	600#	336826		
19	8	600#	336827		



- Complete kit to repack a number of the most popular control valves in industry today VOC emissions services
- Reduced stem friction; lower actuation forces required
- Exceeds EPA VOC emissions requirements (<100 ppm as measured by EPA Method 21)
- Simplified installation torque wrench not required
- Can be installed in the field without removing the valve actuator

Valtek® is a registered trademark of FlowServe Management Company.

# 1724 Low E

1724 Low E	Control Valve Kits	Designed by Ch	esterton to Fit M	asoneilan® Contro	ol Valves
		10,000 N	ew Series		
Pressure Class	Pipe Diameter	Stem OD Inch	Box Bore Inch	Cross Section	Item Number
	4	0.500	0.875	0.1875	336711
150# -300#	6	0.625	1.000	0.1875	336712
	8	0.750	1.250	0.2500	336713
150# - 600#	2, 3, or 4	0.500	0.875	0.1875	336711
600#	6	0.625	1.000	0.1875	336712
600#	8	0.750	1.250	0.2500	336713
		21,000 N	ew Series		
150# – 300#	3 or 4	0.500	0.875	0.1875	336711
130# - 300#	6	0.750	1.250	0.2500	336713
150# – 600#	0.750, 1 or 1.5	0.500	0.875	0.1875	336711
130# - 000#	2, 3 or 4	0.500	0.875	0.1875	336711
600#	6	0.750	1.250	0.2500	336713
		41,000 C	ld Series		
	1.5 or 2	0.500	0.875	0.1875	336714
150# – 600#	3 or 4	0.625	1.000	0.1875	336716
130# - 000#	6	0.750	1.250	0.2500	336719
	8	1.000	1.625	0.3125	336721
	2	0.500	0.875	0.1875	336715
900# –1500#	3	0.625	1.000	0.1875	336717
900# -1300#	4	0.625	1.000	0.1875	336716
	6	0.750	1.250	0.2500	336719

1724 Low E Control Va	1724 Low E Control Valve Kits Designed by Chesterton to Fit Fisher® Control Valves				
Kit Number and	Nominal Size	Pressure	ltem		
Packing Size Inch	Inch	Class			
1 – 0.375 x 0.875	1 and 1.5	150# – 300#	336688		
2 – 0.500 x 1.000	2, 3 and 4	150# – 300#	336689		
3 – 0.750 x 1.375	6 and 8	150# – 300#	336690		
4 – 0.750 x 1.375	6 and 8	600#	336690		

#### Low E Isolation Valve Packing for Chemical Service

Chesterton 1726 Low E Packing minimizes isolation valve emissions to help companies in the petrochemical, chemical, and oil and gas industries meet—and even exceed—current emissions requirements. It is an innovative PTFE with a carbon core stem packing that can accomplish these sealing levels without the use of costly and time-consuming Live Loading assemblies.

1726 is uniquely constructed with a combination of PTFE surrounding a carbon core in a true double-braided formation. The PTFE jacket provides chemical resistance and lower friction while the specially formulated carbon core provides superior sealing capability in harsh, corrosive environments. The result is a non-hardening, flexible packing that is extremely strong yet extrusion-resistant, resulting in a highly secure and reliable seal for emissions service.

Technical Data	
Applications	Valves in petrochemical and chemical processing, light and heavy hydrocarbons, VOCs, VHAPs, and other fugitive emissions
Pressure Limit	207 bar g (3000 psig)
Temperature Limit	260°C (500°F); 204°C (400°F) in emissions service
Chemical Resistance	pH 0 – 14

Meets ISO 15848-1 BH level

Passed API 622\* test (without retorques)

1726 Ordering Information				
Size		Packaged ± 10%		Item
mm	Inch	kg	lbs	Number
6.4	0.250	2.77	5	390468
8	0.312	2.77	5	390469
9.5	0.375	2.77	5	390470
9.5	0.375	4.54	10	390471
11	0.437	2.77	5	390472
12.7	0.500	2.77	5	390473
12.7	0.500	4.54	10	390474
14.3	0.562	2.77	5	390475
14.3	0.562	4.54	10	390476
10	_	2.77	5	390478
12	-	2.77	5	390479



- Low E sealing performance without Live Loading
- PTFE-based engineered packing set capable of sealing emissions with a single spool
- Fits a wide range of isolation valve applications thus minimizing inventory
- Simplified installation versus multi-spool packing and Live Loading springs
- Reduces overall compliance costs in petrochemical, chemical, and oil and gas industries

\*API 622 test conducted to max temperature of 204°C (400°F)

### $GraphMax^{m}$

#### Interbraided Exfoliated Graphite Packing for Pumps and Valves

Structurally reinforced graphite packing for demanding applications to dramatically improve the packing's resistance to extrusion.

Technical Data		
Material	Interbraided graphite packing with carbon yarns incorporated into the braided structure in a way that allows for a very tight braid	
Applications	Boiler feed, condensate, hot water, heater drains, and other high demanding pump applications. Also can be used on valves in hard to seal service.	
Pressure Limit	260 bar g (3800 psig) valves; 28 bar g (400 psig) pumps	
Shaft Speed	17 m/s (3400 fpm)	
Temperature Limit	-240°C – 650°C (-400°F – 1200°F) steam service	
Chemical Resistance	pH 0 – 14 except oleum, fuming nitric acid, and aqua regia	

GraphMax Ordering Information				
Size		Package	Item	
mm	Inch	kg	lbs	Number
		0.908	2	150004
9.5	3/8	2.270	5	150005
		3.175	7	150006
10.0	-	0.908	2	150007
		2.270	5	150008
11.0	7/16	0.908	2	150009
		2.270	5	150010
12.0	-	0.908	2	150011
		2.270	5	150012
12.7	1/2	0.908	2	150013
		2.270	5	038740
		3.175	7	038741
14.0	9/16	2.270	5	038738
		3.175	7	038744
16.0	5/8	3.175	7	038742
17.5	11/16	3.175	7	150019
19.0	3/4	3.175	7	038743
20.0	-	3.175	7	150021
20.5	13/16	3.175	7	150022
22.2	7/8	3.175	7	150023
24.0	15/16	3.175	7	150024
25.4	1	3.175	7	150025



- Exclusive construction for plant-wide use in pumps and valves
- Maintains structural integrity for easy removal
- Carbon fiber-reinforced graphite strands provide maximum extrusion resistance and high-pressure capability



### 5800

#### High Performance, Low Friction, Die-Formed Steam Service Graphite Packing

Chesterton 5800 WedgeSeal™ Packing sets are manufactured from high-purity graphite. The die-formed rings are non-absorbent and non-wicking. A corrosion inhibitor is incorporated into the rings to help prevent stem pitting.

At elevated system pressures, Chesterton 5800 reduces stem friction while sealing effectively. It provides critical control valves with limited load capabilities to respond more rapidly and precisely throughout the pressure range.

Five-year guarantee is available when used with Chesterton 5150 Live Loading.\*

Technical Data			
Material	Die-formed, high-purity graphite		
Applications	Nuclear and process industry services to seal MOVs, AOVs, and steam services		
Pressure Limit	210 bar g (3000 psig) no end ring; 310 bar g (4500 psig) 1600 end ring**		
Temperature Limit	2760°C (5000°F) in non-oxidizing atmospheres; 430°C (800°F) in oxidizing atmospheres		
Chemical Resistance	pH 0 – 14		



- High technology solution for modulated, actuated valves
- Reduced stem friction; lower actuation force needed
- Passes API 589 Fire Test
- Certifiable for nuclear service

#### Chesterton WedgeSeal™ Design

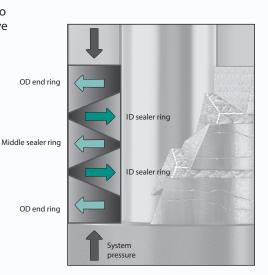
Provides a more efficient gland load transfer to packing set and makes the set more responsive to system requirements.

### Two OD end rings and one middle sealer ring

- Primary static end-cap sealer rings
- Die-formed, high-purity graphite tape
  - Increases thermal stability
  - Decreases porosity and consolidation
  - Non-absorbent, non-wicking
  - Passive corrosion inhibitor

#### Two ID sealer rings

- Primary dynamic sealing rings
- Die-formed graphite—ideal combination to maximize performance
- Passive corrosion inhibitor



<sup>\*</sup>Conditions apply. Contact your sales representative for details.

<sup>\*\*</sup>When combining 5800 with 1600 end rings the maximum temperature limit is: 650°C (1200°F) for non-oxidizing atmospheres; 430°C (800°F) in oxidizing atmospheres

### **5800E**

#### High-Temperature, Low Friction Emissions Valve Packing

Chesterton 5800E WedgeSeal $^{m}$  is used for high-temperature fugitive emissions service in friction-sensitive valves.

Combining Chesterton's 5800 pure die-formed graphite sealing rings with our 477-1 interbraided carbon yarn end rings, Chesterton 5800E seals to extremely low VOC emissions levels (less than 500 ppm), while providing minimal friction against the stem.

- The carbon/graphite base materials in the set are unaffected by high temperatures
- The set passes the API 589 Fire Test thus ensuring maximum safety in hazardous services
- The WedgeSeal set incorporates passive corrosion inhibitors that retard electrolytic pitting
- The unique wedge shape of the sealing rings provides more efficient transfer of gland load to the packing and makes the set more responsive to gland adjustments

The most important feature of this design is to reduce stem friction, which ensures that the valve actuator can respond to system changes more rapidly and precisely.

Technical Data			
Material	Die-formed, high-purity graphite		
Applications	Pneumatically controlled valves in services where fugitive emissions must be minimized		
Pressure Limit	250 bar g (3600 psig)		
Temperature Limit	565°C (1050°F) in non-oxidizing atmospheres; 430°C (800°F) in oxidizing atmospheres		
Chemical Resistance	pH 0 – 13		



- Dramatically improves valve stem response
- Low emissions guarantee
- Excellent chemical and temperature resistance



### **5800T**

#### Low Friction WedgeSeal™

A die-formed graphite wedge packing for lower temperature applications. Chesterton's 5800T compression packing combines the excellent thermal and physical stability of graphite with the low friction properties of PTFE. This packing set incorporates the unique Chesterton WedgeSeal design with an innovative graphite/PTFE hybrid packing material. Unlike PTFE designs, the sealability of 5800T is unaffected by changes in temperature.

Technical Data			
Material	Exfoliated graphite with PTFE hybrid yarn		
Applications	Hydrocarbon services, low temperature steam services, chronic leakers in fugitive emissions services Live Loading is recommended for most applications		
Pressure Limit	172 bar g (2500 psig)		
Temperature Limit	260°C (500°F) in VOC service; 315°C (600°F) in steam services		
Chemical Resistance	pH 0 – 14		



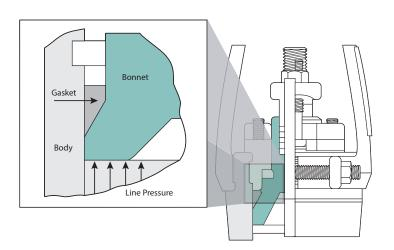
- Designed specifically for air operated control valves
- For service temperatures below 230°C (450°F)
- Exceeds U.S. EPA requirements for emissions services (<500 ppm as measured by EPA Method 21)
- Very low friction design promotes most efficient valve operation
- Passes API 589 Fire Test

### **5900**

#### **Graphite Bonnet Seals**

Chesterton 5900 Graphite Bonnet Seals offer end users in the power industry improved reliability and leak tightness of pressure seal bonnet joints. These graphite bonnet seals are applicable for use on valves with screwed and bolted bonnets in steam and water. 5900 Bonnet Seals are also available with metal end caps.

Technical Data	
Applications	Valves in high-pressure steam and water
Temperature Limit	650°C (1200°F)
Pressure Limit	290 bar g (4200 psig)
Chemical Resistance	pH 0 – 14





- Conforms easily to the valve's body and bonnet
- Maintains excellent anti-extrusion properties
- Requires significantly lower pressure to seal than traditional metal bonnet seals
- Enables easy removal without damage to the valve body

### Valve Sealing System

### A complete approach to valve sealing for nuclear and fossil plants, refineries, and chemical plants

This system has been proven by years of service in the industry. A Chesterton-trained technical specialist surveys all applicable valves. Information is then cross-checked against one of the industries' largest computerized valve data banks, and a specific packing arrangement is engineered for each valve application. A torque value for each valve is computed. Valve sealing materials can be certified to suit the unique requirements of individual nuclear plants. A Chesterton-trained specialist is available on-site prior to and during outages.

The Chesterton Live Loading provides automatic gland adjustments to keep packing sets under constant pressure, thereby reducing the chance of valve packing blowouts due to line pressure surges. It seals against vacuum, eliminating air ingestion problems.

A five-ring packing set decreases installation time thus eliminating costs of unnecessary packing materials, reduces labor required to unpack deep stuffing boxes, and minimizes hystereses of motor operated and air operated control valves. Low levels of contaminants in Chesterton packing materials reduce the likelihood of stress corrosion cracking. The packing material contains a passive corrosion inhibitor, virtually eliminating valve stem pitting.

*In-plant training seminars are conducted by Chesterton-trained technical sealing device specialists.* 




- The Chesterton Valve Sealing System offers a solution to valve leakage problems associated with conventionally packed valves
- Zero leakage rates are obtainable, providing dramatic reductions in maintenance costs
- Live Loading eliminates the need for excessive gland force, continually compensating for in-service packing consolidation
- Valve sealing satisfaction is assured with a five-year warranty

#### **Valve Management Tool**

Chesterton provides a web-based tool kit that incorporates a variety of tools to help you configure Chesterton products quickly, track valve population dimensions and recommendations, and complete complex engineering calculations with ease.

#### The Sales Tool Kit features

- Chesterton Valve Kit Lookup—an easy way to find pre-designed kits for your valve
- Valve Management—track and maintain valve population dimensions and recommendations
- Online Survey—enter valve details and get a valve sealing recommendation
- Journeyman Worksheet—provides detailed installation drawing including item numbers and quantities from a few basic measurements
- Engineered Valve Solutions—automated engineering calculations for standard and cartridge Live Loading



### **Valve Sealing System**

#### 5300 (GTPI) Die-Formed Inhibited Graphite Rings

Chesterton 5300 is a self-lubricating, low friction, high purity, precompressed, die-formed ring manufactured from pure graphite ribbon tape without any fillers, binders, or resins. Each ring is produced to an accurate specific density for compression resistance, elasticity and retention of size and shape—all of which are necessary to provide the best possible valve sealing performance.

5300 can withstand temperatures to  $2760^{\circ}$ C ( $5000^{\circ}$ F) in a non-oxidizing atmosphere. 5300 incorporates an inorganic, passive inhibitor that reduces the corrosive properties of graphite by producing a protective barrier between the packing and the stem that will not degrade at high temperatures.



#### 5150 Cartridge Valve Live Loading (CLL)

The cartridge is a 5150 assembly outer guide engineered for a valve's specific operating parameters. This results in the correct load being applied to the 5150 assembly based on cartridge height. The stainless steel cartridge makes installation and maintenance easier.

CLLs provide an easy visual indicator to reapply and maintain proper load to the packing set.



#### 5150 Live Loading Assembly

Stacked arrangements of uniquely designed disc springs automatically adjust the gland to maintain constant, optimal sealing pressure on the packing set during consolidation, or thermal cycling. Eliminates the need for frequent manual adjustments, decreasing costly maintenance time and exposure/contamination levels. The live load assembly is capable of storing many times the elastic energy of standard gland bolts. Maintains optimal leakage control with minimal force, making Live Loading especially valuable for motor operated or inaccessible valves.



#### 5100 Split Carbon Sleeves

Independent testing confirmed by Chesterton Engineering clearly indicates that a five-ring packing set produces optimum valve sealing. To effectively reduce the number of rings in a stuffing box, the Chesterton system uses a precision machined split carbon sleeve as a spacer in the bottom of the stuffing box. 5100 is manufactured from 99% pure graphite material which has a high compressive strength and a low coefficient of expansion. Four inch lengths are available to fit most stuffing boxes.





### **5800E Kit**

#### WedgeSeal™ Control Valve Kit

Chesterton 5800E WedgeSeal Control Valve Kit is a combination packing set that uses Chesterton's unique wedge-shaped, die-formed sealing set along with our 477-1 braided carbon end rings. This control valve kit has been proven to seal to extremely low VOC emissions levels. Reduced stem friction ensures that the valve will respond to system changes more rapidly and precisely. The 5800E Valve Kit contains all parts necessary to repack the valve in the field with Chesterton's Live Loading system. The set includes:

- Chesterton 5800E packing set
- Pre-cut carbon spacer
- Pre-engineered Live Load assemblies
- New gland studs and nuts

All packing rings and spacers are cut to allow installation without removal of the valve actuator, simplifying the valve repacking procedure in the field. The Live Load assemblies are easily identifiable by their uniquely shaped outer guide, and are simple to install and use. The assembly easily fits over the stud and the gland bolt is tightened until the flat washer is flush with the top of the outer guide. No torque wrench is required!

Technical Data	
Applications	Valves in VOC emissions services. Kits designed by Chesterton for Fisher e-body, Valtek Mark I, Leslie and Masoneilan valves.
Temperature Limit	565°C (1050°F)

5800E Control Valve Kits Designed by Chesterton to Fit Valtek® Valves			
Kit Number	Nominal Size Inch	Pressure Class	ltem Number
1	0.5 and 1	150# – 600#	148009
2	1.5 and 2	150# – 600#	148010
3	3	150# – 300#	148011
4	4	150# – 300#	148012
5	4	150# – 300#	148013
6	3	600#	148014
7	4	600#	148015
8	4	600#	148016
9	6	150#	148017
10	6	150#	148018
11	6	300#	148019
12	6	300#	148020
13	6	600#	148021
14	6	600#	148022
15	8	150#	148023
16	8	300#	148024
17	8	300#	148025
18	8	600#	148026
19	8	600#	148027



- The unique wedge shape of the sealing rings provides more efficient transfer of gland load to the packing and makes the set more responsive to gland adjustments
- Passive corrosion inhibitors are impregnated in the packing set to help prevent electrolytic pitting
- Passes the API 589 Fire Test, thus ensuring maximum safety in hazardous services
- For use on pneumatically actuated control valves
- Seals fugitive emissions to less than 500 ppm
- Reduces emissions without valve replacement
- Upgrades existing control valve performance
- Visual torque inspection minimizes "hot" retorques, reducing safety risks
- Easy to install



5800E Control Valve Kits Designed by Chesterton to Fit Masoneilan® Valves					
		10,000 N	ew Series		
Pressure Class	Pipe Diameter	Stem OD Inch	Box Bore Inch	Cross Section	Item Number
	4	0.500	0.875	0.1875	148224
150# – 300#	6	0.625	1.000	0.1875	148225
	8	0.750	1.250	0.2500	148226
150# – 600#	2, 3 or 4	0.500	0.875	0.1875	148224
600#	6	0.625	1.000	0.1875	148225
600#	8	0.750	1.250	0.2500	148227
		21,000 N	ew Series		
150# – 300#	3 or 4	0.500	0.875	0.1875	148224
130# - 300#	6	0.750	1.250	0.2500	148226
150# – 600#	0.750, 1 or 1.5	0.500	0.875	0.1875	148224
130# - 000#	2, 3 or 4	0.500	0.875	0.1875	148224
600#	6	0.750	1.250	0.2500	14227
		41,000 C	ld Series		
	1.5 or 2	0.500	0.875	0.1875	148228
	3	0.625	1.000	0.1875	148230
150# – 600#	4	0.625	1.000	0.1875	148232
	6	0.750	1.250	0.2500	148233
	8	1.000	1.625	0.3125	148235
	2	0.500	0.875	0.1875	148229
900# – 1500#	3 or 4	0.625	1.000	0.1875	148231
	6	0.750	1.250	0.2500	148234

5800E Control Valve Kits Designed by Chesterton to Fit Fisher® Valves				
Kit Number and	Nominal Size	Pressure	ltem	
Packing Size	Inch	Class	Number	
1 – 0.375 x 0.875	1 and 1.5	150# – 300#	147995	
2 – 0.500 x 1.000	2, 3 and 4	150# – 300#	147996	
3 – 0.750 x 1.375	6 and 8	150# – 300#	147997	
4 – 0.750 x 1.375	6 and 8	600#	147998	

### **5800T Kit**

#### Pneumatically Controlled Valve Packing and Kit

This Chesterton WedgeSeal packing is used in lower temperature applications. Our unique PTFE filament web overlaid on graphite yarn results in a thermally stable, low-friction packing.

Technical Data	
Applications  Light and heavy hydrocarbon services, low temperature services, chronic leakers in fugitive emissions services Living is recommended for most applications	
Pressure Limit	172 bar g (2500 psig)
Temperature Limit	-180°C – 230°C (-300°F – 450°F); 315°C (600°F) in steam services
Chemical Resistance	pH 0 – 14

5800T Control Va	5800T Control Valve Kits Designed by Chesterton to Fit Valtek® Mark One™ Valves				
Kit Number	Size Inch	Pressure Rating	Item Number		
1	1/2, 1	150# – 600#	148081		
2	1 1/2, 2	150# – 600#	148082		
3	3	150# – 300#	148083		
4	4	150# – 300#	148084		
5	4	150# – 300#	148085		
6	3	600#	148086		
7	4	600#	148087		
8	4	600#	148088		
9	6	150#	148089		
10	6	150#	148090		
11	6	300#	148091		
12	6	300#	148092		
13	6	600#	148093		
14	6	600#	148094		
15	8	150#	148095		
16	8	300#	148096		
17	8	300#	148097		
18	8	600#	148098		
19	8	600#	148099		

- For air-operated control valves
- For service temperatures below 230°C (450°F)
- Exceeds U.S. EPA requirements for emissions services (<500 ppm as measured by EPA Method 21)
- Very low friction design ensures most efficient valve operation
- Passes API 589 Fire Test

Valtek® and Mark One™ are registered trademarks of FlowServe Management Company



#### SOOT BLOWER SEALING

### 5700/5700B

#### Sootblower Kits

The Chesterton 5700/5700B Sootblower Kit combines exclusive materials to seal the stuffing box. The main die-formed, inhibited graphite rings are self-lubricating, low friction, and high purity. Manufactured from pure graphite ribbon tape without any fillers, binders, or resins, each ring is engineered to an accurate specific density for compression resistance, elasticity, and retention of size and shape—all of which are necessary to provide the best possible sealing performance.

- The 1600 end rings add both sealing and anti-extrusion properties to the five-ring set
- The 5150 Live Loading Assemblies are used to maintain constant gland load while compensating for in-service consolidation of the packing
- The split bronze bushing is used to reduce stuffing box depth while acting
  as a bearing to maintain lance tube concentricity to the stuffing box in blowers
  that require more than a conventional five-ring set of packing

#### The kit includes:

- Chesterton 5300 GTP sealing rings
- Chesterton 1600 end-rings
- Chesterton 5150 Live Loading assemblies
- A new split bronze bushing

Technical Data	
Applications	For use in sootblower applications: water, steam, acids and alkalies, solvents, and gases. <b>Not recommended for use with highly ionized reducing acid or hydrochloric acids at elevated temperatures</b>
Pressure Limit	45 bar g (680 psig)



#### The kit includes:

- Chesterton 5300 GTP sealing rings
- Chesterton 1600 end-rings
- Chesterton 5150 Live Loading assemblies
- A new split bronze bushing

### 3000

#### Sootblower Set

Chesterton 3000 Sootblower Sets are molded from an exclusive mixture containing graphite and PTFE along with other materials. 3000 sets are designed with a thicker than usual top ring to act as a bearing for the set and to resist extrusion. All rings are split to go over the rod without being deformed. Exclusive Chesterton formulation and processing allow rings to slip over rod and return to their molded contour without cracking.

Sealing rings are designed so the top of each ring protects the ring above it. This eliminates the majority of lip damage normally associated with early set failure. Sealing ring lips expand inward and outward as increased gland pressure is applied.

Technical Data	
Material	PTFE with graphite
Applications	Water, steam, acids and alkalies, solvents, and gases
Temperature Limit	260°C (500°F)
Chemical Resistance	pH 0 – 14




- Exclusive materials provide resilient, self-lubricating, extrusion-resistant sets
- Resilient tapered lips for positive sealing
- Bendable cut rings for easy installation
- Up to 50% longer life than braided sets; no braided material to wear out or fray away



# **Chesterton® Flange Sealing Solutions**

#### **11** Metal Gaskets

Chesterton Metallic gaskets are used in high-temperature and pressure applications. Engineered for extreme performance.





#### **3** Thread Lubrication

Chesterton anti-seize assists in accurate bolt load and resists bolt/nut seizeing for easy adjustment and disassembly on flanges, bonnets, and packing followers. These products achieve consistent and correct bolt tensioning.

#### **4** ARC Industrial Coatings

Rebuild, restore, and coat pipe linings, flanges, valve bodies, and discs with ARC Industrial Coatings that help resist corrosion and/or abrasion from process media and from the effects of cavitation on valve internals.



#### **RUBBER SHEET GASKETS**

#### 100

#### Red Rubber Sheet Gasket

Chesterton 100 is a quality styrene butadiene rubber sheet compounded to remain soft and pliable with smooth surfaces. 100 is particularly suitable for air, hot and cold water, and saturated steam.

Technical Data	
Applications	Capable of sealing air, hot or cold water, saturated steam
Pressure Limit	17 bar g (250 psig)
Durometer	70 to 85 Shore A
Temperature Limit	-29°C – 80°C (-20°F – 180°F)
Surface Finnish	Smooth
Color	Red

100 Ordering Information								
Thick	Thickness Weight ± 10% Approximate Weight Per Roll		kness Weight ± 10% Approximate Weight Per Roll		Approximate Weight Per Roll		Yds. Per	ltem
mm	Inch	kg/m²	lbs per yd	mm (W) x kg	Inches (W) x lbs	Roll ± 10%	Number	
1.6	1/16	2.4	4.8	914 x 45	36 x 100	21	010001	
2.4	3/32	3.5	7.1	914 x 45	36 x 100	14	010066	
3.2	1/8	4.5	9.1	914 x 45	36 x 100	11	010002	
4.7	3/16	7.1	14.3	914 x 45	36 x 100	7	010003	
6.4	1/4	9.9	20	914 x 45	36 x 100	5	010004	



- Soft and pliable
- High quality SB rubber
- Smooth finish

### 119

#### Cloth-Inserted Rubber Sheet Gasket

Chesterton 119 is a styrene butadiene rubber, polyester cloth-inserted sheet of high strength, rendering it adaptable to light hydraulic service. The cloth is inserted on the inside, protecting both sides with a rubber cover. It may be used in hot or cold water, low pressure steam, or ammonia.

Technical Data	
Applications	Hot or cold water Low pressure steam or ammonia
Pressure Limit	10 bar g (150 psig)
Tensile Strength	69 bar g (1000 psig) minimum
Durometer	70 to 85 Shore A
Temperature Limit	80°C (180°F)
Surface Finnish	Smooth
Color	Black

119 Ordering Information								
Thic	kness	Approximate	e Weight Per Roll	Yds. Per Roll	Item			
mm	Inch	mm (W) x kg	Inches (W) x lbs	± 10%	Number			
1.5	1/16	914 x 45	36 x 100	23	011901			
2.4	3/32	914 x 45	36 x 100	15	011966			
3.2	1/8	914 x 45	36 x 100	12	011902			
4.7	3/16	914 x 45	36 x 100	8	011903			
6.4	1/4	914 x 45	36 x 100	6	011904			



- Polyester cloth-reinforced rubber
- 5 year shelf life
- Smooth surface finish



#### **RUBBER SHEET GASKETS**

### **122NN**

#### Diaphragm Sheet Gasket

Chesterton 122NN is a superior quality, black diaphragm sheet for use in services where a high-strength, nylon, fabric-reinforced sheet will produce the best results.

Chesterton 122NN's neoprene rubber construction delivers excellent service in steam, gas, air, oil, water, and solvents. 122NN can be used on regulators, reducing valve actuators, or any diaphragm service.

Technical Data	
Applications	Steam, gas, air, oil, water, and solvents Can be used on regulators, reducing valve actuators, or any diaphragm service
Width	Meets ASTM
Pressure Limit	17 bar g (250 psig) 3,2 mm (1/8") thick
Tensile Strength	97 bar g (1400 psig) minimum
Elongation	300% minimum
Durometer	65 to 75 Shore A
Temperature Limit	-40°C – 93°C (-40°F – 200°F)
Mullen Burst Test Rating	83 bar g (1200 psig), obtained using burst tester with 31,5 mm (1.24") diameter opening per ASTM D751 and 1 ply material
Surface Finnish	Smooth
Color	Black

122NN Ordering Information									
Thickness		Wi	dth	Weight I	Weight Per Roll*		Length Per Roll*		
mm	Inch	mm	Inch	kg	lbs	Meters	Yds	Feet	Number
1.6	1/16	1422	56	46.8	104.0	15.2	16.7	50.0	012210
3.2	1/8	1422	56	46.8	104.0	7.6	8.3	25.0	012282
4.7	3/16	1422	56	56.3	125.0	6.1	6.7	20.0	012213
6.4	1/4	1422	56	56.3	125.0	4.6	5.0	15.0	012212

<sup>\*</sup>Nominal



- Black diaphragm sheet
- High-strength, nylonfabric-reinforced sheet

#### **RUBBER SHEET GASKETS**

### 124

#### Oil-Resistant Rubber Gasket

Chesterton 124 rubber sheet is made of oil-resistant materials and a fortified carbon black compound for gasketing against fatty acids, oils, water, low pressure steam, solvents, and non-aromatic petroleum products.

Fatty acids, oils, water, low pressure steam, solvents, and non-aromatic petroleum products
55 to 65 Shore A
-29°C – 88°C (-20°F – 190°F)
Smooth
Black

124 Ordering Information							
Thick	Thickness Approximate Weight Per Roll				Item		
mm	Inch	mm (W) x kg	Inches (W) x lbs	± 10%	Number		
1.6	1/16	914 x 45	36 x 100	24	012401		
3.2	1/8	914 x 45	36 x 100	12	012402		
4.7	3/16	914 x 45	36 x 100	8	012403		
6.4	1/4	914 x 45	36 x 100	6	012404		



- Oil-resistant rubber sheet
- Fortified carbon black compound

### 359

#### **Graphite Gasket**

Chesterton 359 is a cost-effective, general purpose graphite sheet reinforced with 304 Stainless Steel foil insert. Its excellent chemical resistance and thermal stability make this sheet a superior choice to compressed fiber sheet gasket for virtually all applications in the plant.

Technical Data	
Applications	Excellent chemical resistance and thermal stability makes this sheet suitable for virtually all applications in the plant
Pressure Limit	140 bar g (2000 psig)
Compressibility	35% – 50%
Recovery	10% – 15% minimum
Temperature Limit	870°C (1600°F) non-oxidizing service; 425°C (800°F) oxidizing service
Color	Grey

359 Ordering Information						
Thick	cness	Dime	Item			
mm	Inch	М	Inch	Number		
0.75	1/32	1.00 x 1.00	39.4 x 39.4	153793		
1.0	-	1.00 x 1.00	39.4 x 39.4	153794		
1.5	1/16	1.00 x 1.00	39.4 x 39.4	153795		
2.0	-	1.00 x 1.00	39.4 x 39.4	153796		
3.2	1/8	1.00 x 1.00	39.4 x 39.4	153797		



- Cost effective
- General purpose
- Graphite sheet reinforced with 304 Stainless Steel foil insert



#### **PTFE GASKETS**

### **ECS**

### Environmental Containment Sheet (ECS) ECS-W, ECS-T, ECS-B

**ECS-W** is a white, PTFE sheet gasket suitable for general service in a wide variety of fluids, strong caustics, acids, chlorine, gases, water, steam, hydrocarbons, hydrogen, and aluminum fluoride.

**ECS-T** is a tan, PTFE sheet gasket material suitable for high pressure and temperature services, especially in chemical and hydrocarbon plants in strong acids.

**ECS-B** is a blue, FDA-approved, structured PTFE sheet gasket suitable for chemically aggressive services. It is recommended for services with water, steam hydrocarbons, hydrogen peroxide, solvents, refrigerants, cryogenic products, caustics, and strong acids.

Technical Data	
Temperature Limit	-210°C – 260°C (-346°F – 500°F)
Pressure Limit	ECS-W and ECS-T: 83 bar g (1200 psig) ECS-B: 55 bar g (800 psig)
Chemical Resistance	pH 0 – 14 inert to all common chemicals except molten alkali metals, fluorine, and certain fluorine bearing compounds
Sealability (ASTM F37a) @ .7 bar g	ECS-W: 0,04 ml/h
Compressibility (ASTM F36a) @ 5000 psig	ECS-W: 5 – 15% ECS-T: 7 – 12% ECS-B: 30 – 50%
Sealability (DIN 3535)	< 0,015 cm³/min
Creep Relaxation (ASTM F38B)	ECS-W: 25% maximum ECS-T: 18% maximum ECS-B: 40% maximum
Recovery (ASTM F36a) @ 5000 psig	ECS-W and ECS-T: 40% minimum ECS-B: 25% minimum
Tensile Strength (ASTM F152)	2000 psig; (14 MPa)
P x T Factor	12,000 (°C x bar g); 350,000 for 1/16"; (°F x psig) 8,500 (°C x bar g); 250,000 for 1/8"; (°F x psig)

ECS Order	ECS Ordering Information					
Thick	kness	Dime	nsions	ECS-W	ECS-T	ECS-B
mm	Inch	М	Inch	Reorder Number	Reorder Number	Reorder Number
0.8	1/32	1.19 x 1.19	47 x 47	058100	058109	058091
1.5	-	1.50 x 1.50	59 x 59	058106	058115	058097
1.6	1/16	1.50 x 1.50	59 x 59	058099	058108	058090
2.0	-	1.50 x 1.50	59 x 59	058107	058116	058098
2.4	3/32	1.50 x 1.50	59 x 59	058103	058112	058094
3.2	1/8	1.50 x 1.50	59 x 59	058102	058111	058093
			FDA Sheets			
0.8	1/32	1.19 x 1.19	47 x 47	058125	058132	058118
1.5	-	1.50 x 1.50	59 x 59	058129	058136	058122
1.6	1/16	1.50 x 1.50	59 x 59	058124	058131	058117
2.0	-	1.50 x 1.50	59 x 59	058130	058137	058123
2.4	3/32	1.50 x 1.50	59 x 59	058127	058134	058120
3.2	1/8	1.50 x 1.50	59 x 59	058126	058133	058119
		Oxygen Sei	vice (OS) Sheet	s for ECS-W		
1.0	_	1.19 x 1.19	47 x 47	058162	_	_
1.6	1/16	1.50 x 1.50	59 x 59	085145	-	-
3.2	1/8	1.50 x 1.50	59 x 59	085147	-	_



- High chemical resistance
- Excellent in strong acids
- Suitable for aggressive services



#### **PTFE GASKETS**

### 184

#### **Expanded PTFE Sheet Gasket**

Chesterton 184 is an expanded PTFE gasket with micro-fibrillated internal structure for excellent stability. This structure turns ordinary PTFE into a dimensionally strong, creep-resistant gasketing material. Its benefits include:

- A long lasting, highly reliable seal with minimum retorque requirements
- Soft and pliable material that conforms to worn or uneven services and effects a tight seal
- Allows for cutting of gaskets using just a pair of scissors or knife

Technical Data	
Applications	Excellent chemical resistance. For large areas and cut gasketing
Pressure Limit	Full vacuum to 210 bar g (3000 psig)
Temperature Limit	-267°C – 315°C (-450°F –600°F)
Chemical Resistance	pH 0 – 14 inert to all common chemicals except elemental fluorine and molten alkali metals.
Color	White

184 Ordering In	formation			
Thickness		Dimensions		ltem
mm	Inch	М	Inch	Number
1.6	1/16	1.52 x 1.52	60 x 60	004843
3.2	1/8	1.52 x 1.52	60 x 60	004844



- Soft and pliable to conform to uneven flange service
- Easy to cut and fit



#### **PTFE GASKETS**

### **185 Joint Sealant**

#### **Expanded PTFE Form-In-Place Gasketing**

Chesterton 185 Joint Sealant is 100% virgin PTFE with micro-fibrillated internal structure for excellent stability. Micro-fibrillated structure turns ordinary PTFE into a dimensionally strong, creep-resistant gasketing material. 185 provides a long lasting, high reliability seal with minimum re-torque requirements. 185 is soft and pliable to conform to worn or uneven surfaces. It is fast and easy to use. Lay out complex shapes fast with 185, eliminating waste from cut sheet. The self-adhesive strip holds the joint sealant in place for easy assembly in the shop or in the field.

Technical Data	
Applications	Fume ducts, steam vessel flanges, concrete lids, manways, glass joints, ceramic joints, heat exchangers, water systems, hydraulic and pneumatic systems, fiberglass-reinforced plastic vessels, pump or compressor housing flanges, or practically any other industrial equipment where you require a long-life, trouble-free seal that cuts maintenance costs
Pressure Limit	Full vacuum to 210 bar g (3000 psig)
Chemical Resistance	pH 0 – 14 inert to all common chemicals except elemental fluorine and molten alkali metals.
Temperature Limit	-267°C – 315°C (-450°F – 600°F)

185 Ordering Information				
Size Width		Size L	Item	
mm	Inch	М	Feet	Number
1.0	_	30.0	100	004819
		305.0	1000	004820
3.2	1/8	30.0	100	004821
		305.0	1000	004822
4.7	3/16	23.0	75	004823
		230.0	750	004824
6.4	1/4	15.0	50	004825
		152.0	500	004826
9.5	3/8	7.5	25	004827
		15.0	50	004828
		76.0	250	004829
12.5	1/2	4.5	15	004830
		9.0	30	004831
		45.0	150	004832
16.0	5/8	4.5	15	004833
		9.0	30	004834
		45.0	150	004835
19.0	3/4	4.5	15	004836
		9.0	30	004837
		30.0	100	004838
25.4	1	4.5	15	004839
		9.0	30	004840
		23.0	75	004841
51.0	2	12.0	39	004842



- Faster than cut rubber gaskets
- Cleaner and easier than two-part, form-in-place and spray can gaskets
- Adhesive backing makes it easy to secure and position gasket material
- Complete inventory of gaskets on a roll reduces need for many different cut gaskets
- Soft and pliable for ease of use and installation

#### **GRAPHITE SHEET GASKETS**

459

#### Nickel Foil / Graphite Gasket

Chesterton 459 graphite sheet with a nickel foil reinforcement is used in high-temperature, high-pressure flange applications. The nickel foil makes 459 easier to cut than other reinforced gasket sheets. It has excellent chemical resistance and can be used up to  $1600^{\circ}F$  ( $870^{\circ}C$ ) in a non-oxidizing atmosphere.

Technical Data	
Material	Graphite sheet with a nickel foil reinforcement
Applications	High-temperature applications Resistant to most chemicals
Pressure Limit	140 bar g (2000 psig)
Compressibility (ASTM F36)	35% minimum
Creep relaxation (ASTM F38)	<5% maximum
Temperature Limit	870°C (1600°F) in non-oxidizing services; 450°C (850°F) in oxidizing services
Recovery (ASTM F36)	10% minimum P x T = 60,000 (°C x bar g) P x T = 1,600,000 (°F x psig)
Color	Grey

459 Ordering In	459 Ordering Information				
Thick	kness	Dimensions		Item	
mm	Inch	М	Inch	Number	
0.8	1/32	1.00 x 1.00	39.4 x 39.4	005038	
0.5	-	1.00 x 1.00	39.4 x 39.4	005042	
1.0	_	1.00 x 1.00	39.4 x 39.4	005043	
1.6	1/16	1.00 x 1.00	39.4 x 39.4	005039	
2.0	_	1.00 x 1.00	39.4 x 39.4	005044	
2.4	3/32	1.00 x 1.00	39.4 x 39.4	005050	
3.2	1/8	1.00 x 1.00	39.4 x 39.4	005040	



- Ideal for high-temperature applications
- Excellent chemical resistance
- Easier to cut than other reinforced graphite sheets



#### **GRAPHITE SHEET GASKETS**

### 199

#### High Temp Gasket

A gasket for high temp applications, Chesterton 199 is a chemically inert graphite sheet with a 316 stainless steel foil insert for extreme stability. This gasket contains a corrosion inhibitor to prevent galvanic attack of flange faces. Its excellent thermal stability, chemical resistance and negligible creep characteristics make it a truly universal sheet gasket.

Technical Data	
Applications	Flanged joints, high temperature, and steam, corrosives, hydrocarbons
Temperature Limit	870°C (1600°F) in non-oxidizing services; 455°C (850°F) in oxidizing services
Pressure Limit	140 bar g (2000 psig)
Compressibility (ASTM F38)	40%
Creep Relaxation (ASTM F38)	<5%
Recovery (ASTM F36)	12 – 17%
Color	Grey

199 Order	199 Ordering Information					
Thick	kness		nsions x Width	Approxim	ate Weight	Item Number
mm	Inch	М	Inch	kg	lbs	Hamber
0.8	1/32	1.00 x 1.00	39.4 x 39.4	0.86/1.28	1.89/2.83	014011
1.6	1/16	1.00 x 1.00	39.4 x 39.4	1.71/2.14	3.77/4.72	014012
3.2	1/8	1.00 x 1.00	39.4 x 39.4	3.42/3.85	7.54/8.49	014013
0.8	1/32	1.52 x 1.52	60 x 60	1.98/2.95	4.38/6.51	014014
1.6	1/16	1.52 x 1.52	60 x 60	3.97/4.94	8.75/10.88	014015
3.2	1/8	1.52 x 1.52	60 x 60	7.94/8.90	17.50/19.63	014016
2.0	_	1.00 x 1.00	39.4 x 39.4	2.79	6.15	014017
2.5	-	1.00 x 1.00	39.4 x 39.4	2.88	6.35	014018
1.0	_	1.00 x 1.00	39.4 x 39.4	1.18	2.59	014019



- Built-in corrosion inhibitor to minimize flange pitting
- Thermally stable for temperature changes



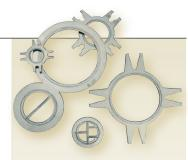
#### **SEMI METAL GASKETS**

### Steel Trap

#### High Performance, Semi-Metallic Gasket

An innovative flange sealing system for safe and permanent sealing of flanges in severe services.

Technical Data	
Material	Metal carrier from virtually any metal with graphite, PTFE, or ceramic sealing elements
Applications	Pipe flanges, heat exchangers, vessels, reactors, valve bonnets, and housings
Pressure Limit	415 bar g (6000 psig)
Temperature Limit	Atmosphere -200°C to 500°C (-328°F to 932°F); Steam up to 650°C (1200°F); Inert media -200°C to 900°C (-328°F to 1650°F)
Chemical Resistance	pH 0 – 14



- Thin design and soft sealing material encapsulation provides increased blow-out safety
- Replaces sheet gasketing without equipment modification
- Can be manufactured in virtually any shape

### **Camprofile**

#### High Performance, Semi-Metallic Gasket

Highly reliable flange gasket with excellent emission control.

Technical Data	
Material	Stainless steel carrier with a graphite or PTFE sealing element (more materials available)
Applications	Pipe flanges, heat exchangers, vessels, reactors, valve bonnets, housings
Pressure Limit	300 bar g (4350 psig)
Temperature Limit	Graphite sealing layer 550°C (1020°F); inert media -200°C – 900°C (-328°F – 1650°F); PTFE sealing layer 300°C (572°F)



- Certified low emission performance
- High reliability
- DIN and ANSI standard gaskets
- Custom shapes available, including heat exchanger gaskets

### **Spiral Wound**

#### Economical, Semi-Metallic Gasket

Excellent emission performance in an all-around general plant gasket.

Stainless steel windings with graphite or PTFE sealing layer, stainless steel inner ring, coated carbon steel outer ring (more materials available)
Pipe flanges, vessels, reactors, valve bonnets, and housings
350 bar g (5075 psig)
Graphite sealing layer 450°C (840°F) PTFE sealing layer 300°C (570°F)
pH 0 – 14



- Economical, semi-metallic solution
- Low emissions
- DIN and ANSI standard gaskets and custom shapes available
- Various configurations



### 450

#### Synthetic Fiber Gasket

Chesterton 450 Synthetic Fiber Sheet is a low-temperature, non-asbestos sheet gasketing material suitable for general services to  $200^{\circ}$ C ( $390^{\circ}$ F), 25 bar (365 psi). Chesterton 450 is recommended for use in water, gas, brine, and steam applications.

Note: Not recommended for use in chlorinated hydrocarbons, aromatic and ester ketones.

Technical Data	
Applications	Recommended for use in water, gas, brine, and steam applications Not recommended for use in chlorinated hydrocarbons, aromatic, and ester ketones
Pressure Limit	25 bar g (365 psig)
Compressibility (ASTM F36)	7 – 17%
Creep relaxation (ASTM F38)	20% maximum
Temperature Limit	200°C (390°F)
Recovery (ASTM F36)	40% minimum tensile strength across grain (ASTM-F152) 110 bar g (1600 psig) P x T = 4,375 (°C x bar g) P x T = 125,000 (°F x psig)
Color	Green

450 Ordering Information				
Thick	Thickness		Dimensions	
mm	Inch	М	Inch	Number
0.4	1/64	1.52 x 1.52	60 x 60	003050
0.8	1/32	1.52 x 1.52	60 x 60	003051
1.6	1/16	1.52 x 1.52	60 x 60	003052
2.4	3/32	1.52 x 1.52	60 x 60	003053
3.2	1/8	1.52 x 1.52	60 x 60	003054



- Low-temperature service
- General service



### 195

#### Synthetic Fiber Gasket

A heavy-duty synthetic gasket sheet consisting of aramid fibers and high-quality nitrile binder. Applicable for use in a wide range of general service flange gasket applications.

Technical Data	
Applications	General service flange gasket applications Low-pressure steam
Pressure Limit	100 bar g (1470 psig); 20 bar g (300 psig) saturated steam service
Temperature Limit	400°C (750°F)
Color	White

195 Order	195 Ordering Information					
Thick	kness	Dimensions		Package	ed ± 10%	Reorder
mm	Inch	M	Inch	kg	lbs	Number
0.4	1/64	1.52 x 1.52	60 x 60	1.4	3.8	019561
0.8	1/32	1.52 x 1.52	60 x 60	2.7	7.6	019562
1.6	1/16	1.52 x 1.52	60 x 60	5.4	15.0	019501
2.4	3/32	1.52 x 1.52	60 x 60	8.2	23.0	019586
3.2	1/8	1.52 x 1.52	60 x 60	10.9	30.0	019502
0.8	1/32	1.52 x 3.04	60 x 120	5.4	15.0	019574
1.6	1/16	1.52 x 3.04	60 x 120	10.9	30.0	019571
2.4	3/32	1.52 x 3.04	60 x 120	16.3	46.0	019576
3.2	1/8	1.52 x 3.04	60 x 120	21.8	60.0	019572



- Aramid fibers allow higher temperature capability than rubber
- Heavy-duty sheet

### 455

#### **Aramid Fiber Gasket**

Chesterton 455 Aramid Fiber/Nitrile Binder, non-asbestos sheet is a general purpose sheet gasket material offering good sealability and chemical resistance. 455 incorporates synthetic fiber with a nitrile binder, and can be used against water, salt solutions, organic alkali aliphatic and aromatic hydrocarbons, alcohols, ester, oils and gases up to 300°C (575°F). 455 is not recommended for use in chlorinated hydrocarbons, aromatic and ester ketones.

Technical Data	
Applications	Recommended for water, salt solutions, organic alkali aliphatic and aromatic hydrocarbons, alcohols, ester, oils and gases up to 300°C (575°F) Not recommended for use in chlorinated hydrocarbons and aromatic
Pressure Limit	50 bar g (735 psig)
Compressibility (ASTM F36)	7 – 17%
Creep relaxation (ASTM F38)	25% maximum
Tensile strength across grain (ASTM F152)	100 bar g (1500 psig)
Temperature Limit	300°C (575°F)
Recovery (ASTM F36)	50% minimum
Color	Light Red

455 Ordering Information				
Thicl	Thickness		Dimensions	
mm	Inch	М	Inch	Number
0.4	1/64	1.52 x 1.52	60 x 60	003630
0.8	1/32	1.52 x 1.52	60 x 60	003631
1.6	1/16	1.52 x 1.52	60 x 60	003632
2.4	3/32	1.52 x 1.52	60 x 60	003633
3.2	1/8	1.52 x 1.52	60 x 60	003634
3.2	1/8	1.52 x 4.56	60 x 180	003643
1.6	1/16	1.52 x 4.56	60 x 180	003644



- Good chemical resistance
- Aramid fiber/Nitrile binder material
- General purpose sheet gasket material offering good sealability

### 457

#### High-Temperature Carbon Fiber Sheet

Chesterton 457 Carbon Fiber/Nitrile Binder Sheet is a high-temperature, non-asbestos sheet gasket material formulated for a wide variety of gasketing needs. 457 is recommended for use in a broad range of steam, water, oil, and hydrocarbon applications.

Note: Not recommended for use in chlorinated hydrocarbons, aromatic and ester ketones.

Technical Data	
Material	Carbon fiber with nitrile binder
Applications	A broad range of steam, water, oil and hydrocarbon applications
Temperature Limit	450°C (840°F)
Pressure Limit	100 bar g (1470 psig)

457 Ordering In	457 Ordering Information				
Thick	Thickness Dimensions		Thickness		ltem
mm	Inch	М	Inch	Number	
0.4	1/64	1.52 x 1.52	60 x 60	003851	
0.8	1/32	1.52 x 1.52	60 x 60	003852	
1.6	1/16	1.52 x 1.52	60 x 60	003853	
2.4	3/32	1.52 x 1.52	60 x 60	003854	
3.2	1/8	1.52 x 1.52	60 x 60	003855	



- High-temperature capability
- Material formulated for a wide variety of gasketing needs

#### **FLANGE SPRINGS**

### **Flange Live Loading**

#### Flange Discs

Increase reliability, lower emissions, and reduce total costs by using tailored sealing solutions for critical flanges.

Technical Data	5500	5505H	
Material	Specialized stainless steel alloy	Chromium steel with oxide coating	
Temperature Limit	-200°C – 300°C (-328°F – 575°F)	0°C – 600°C (32°F – 1100°F)	
Corrosion Resistance	better	good	
Applications	Use in combination with Chesterton® Camprofile or Steel Trap™ gaskets on process flanges, heat exchangers, vessels, reactors, valve bonnets, housings, sight glasses		
Warranty	3 year warranty (see flange Live Loading warranty for conditions)		



- Shutdown to shutdown reliability
- Significantly reduces downtime on critical equipment
- Lowers emissions and meets environmental regulations
- Reduces leakage and product loss
- Reduces housekeeping concerns
- Improves plant efficiency and reduces total cost



### **Manway Sealing**

#### **Manway Gaskets**

Improper manway sealing can result in a door gasket failure and significant safety risks. Chesterton has developed a more reliable manway sealing solution. Please contact your local Chesterton Representative to help you select the best product for your application.

Technical Data	Steel Trap™	459
Material	Metal carrier from virtually any metal with graphite, PTFE, or ceramic sealing elements	Graphite sheet with nickel foil reinforcement
Pressure Limit	415 bar g (6000 psig)	140 bar g (2000 psig); Compressibility (ASTM F36) 35% minimum
Temperature Limit	Atmosphere -200°C – 500°C (-328°F – 932°F); Steam up to 650°C (1200°F); Inert media -200°C – 900°C (-328°F – 1650°F)	870°C (1600°F) in non-oxidizing services; 450°C (850°F) in oxidizing services
Chemical Resistance	pH 0 – 14	pH 0 – 14



- Reduces housekeeping concerns
- No hot retorquing
- Reduces maintenance requirements

### **Heat Exchanger Sealing**

#### Heat Exchanger Gasket and Live Loading

The design and function of heat exchangers present one of the most difficult sealing applications in a plant. The wide range of operating conditions subject heat exchangers to severe thermal cycling and hydrostatic pressures.

Chesterton offers a complete sealing solution ideal for all heat exchanger applications, especially those subject to vibrations, pressure surges, and the effects of thermal cycling.

Technical Data	Charl Turn	Flange Discs	
recnnicai Data	Steel Trap	5500	5505H
Material	Metal carrier from virtually any metal with graphite, PTFE, or ceramic sealing elements	Specialized stainless steel alloy	Chromium steel with oxide coating
Temperature Limit	Atmosphere -200°C - 500°C (-328°F - 932°F); Steam up to 650°C (1200°F); Inert media -200°C -900°C (-328°F - 1650°F)	-200°C – 300°C (-328°F – 575°F)	0°C – 600°C (32°F – 1100°F)
Warranty	3-year warranty (see flange Live Loading warranty for conditions)		



- Reduce unscheduled downtime
- Meet current fugitive emissions and environmental regulations
- Reduces leakage and product loss
- Reduces housekeeping concerns



### 174

#### **Packing Knife**

Chesterton 174 Packing Cutting Knife has a fine, bevelled blade to cut braided packings and a serrated blade to cut molded items.

Blade length 125 mm (5") Overall length case included 250 mm (10")

Order Item Number 002300



### 176

#### **Tamping Tools**

Chesterton 176 Tamping Tools are applicable for use on valves and pumps to tamp the packing into the stuffing box.

Pump Packing Tamping Tools Ordering Information			
Packing Size Item Numbe			
6 – 8 mm (0.250" – 0.312")	002505		
6 – 12 mm (0.312" – 0.500")	002507		
12 – 20 mm (0.500" – 0.750")	002506		

Valve Packing Tamping Tools Ordering Information			
Packing Size	Item Number		
3 – 6 mm (0.125"– 0.25")	002307		
6 – 12 mm (0.312" – 0.500")	002308		
12 – 20 mm (0.500" – 0.750")	002309		



### **178**

#### Ring Packing Cutter

Chesterton 178 Ring Packing Cutter permits accurate cutting of rings from spiral or flat coil packings. The scale reads directly in terms of shaft sizes, in inches and, in millimeters. To operate, simply set one scale to correspond with cross-sectional size of packing, set other scale for shaft diameter, and cut ring. Handles packing sizes 3 mm (1/8") through 25 mm (1") and shaft sizes up to 100 mm (4").

Kit Order Item Number 003400

Knife for Ring Packing Cutter Order Item Number 003402



### 179

#### **Gasket Cutter and Accessories**

Chesterton Gasket Cutter utilizes a sturdy brass cutting head that slides easily over a variety of gasket materials. The unique design gasket cutter allows you to quickly adjust your cutting size from 6 mm ID to 940 mm OD (1/4" ID to 37" OD). Special cutting blades are held securely, ensuring consistent and repetitive cuts in material up to 19 mm (3/4") thick. Includes 457 mm (18") cutting board with fiber pad.

Gasket Cutter Kit (Metric) Order Item Number 042651 Gasket Cutter Kit (Inch) Order Item Number 042650



### 242

#### Stiff Packing Extractors

Chesterton 242 Stiff Packing Extractors are made of a special tool steel to withstand the roughest usage. The 242 packing tools are only sold in complete sets of six.

Order Item Number 002402



### 253

#### Flexible Packing Extractors

Chesterton 253 Flexible Packing Extractors are used for strong pull packing removal. Construction features include high-strength aircraft cable, precision heat-treated extracting worm, and unbreakable rotary-swaged assembly. Worm tips have plastic protective coating. Large, smooth, easy-grip handle. Furnished in sets of four tools.

253 Ordering Information			
Number	Minimum OD	Item Number	
Set		002400	
0	requires 4.2 mm (0.165")	002499	
1	requires 6.6 mm (0.260")	002501	
2	requires 10.7 mm (0.420")	002502	
3	requires 10.7 mm (0.420")	002503	



### **Sure-Cut Packing Cutter**

The Sure-Cut Packing Cutter will save time, money, and braided packing while providing precision butt and skive cuts for the highest quality packing installations. The Sure-Cut Packing Cutter provides fast, accurate cuts every time and has been tested and will cut a number of different Chesterton packings\* including 412-W, 1724, 1727, 1730, 1400, 1400R, and 1600.\*\* Sure-Cut Maintenance Kit which includes a pocket sharpener and replacement blade is also available.

Order Item Number 001924 Maintenance Kit Reorder No. 001925



\*Not recommended for aramid fiber products. \*\*Cuts up to 5/8" cross section for 45° skive cuts and up to 1" for butt cuts for all styles.

### **Water Jet Packing Extractor**

The Water Jet Packing Extractor system consists of an air-operated, high-pressure pumping system, high-pressure hose, extraction gun, portable reservoir, and nozzle kit. This system has been designed for fast and efficient removal of valve stem packing, pump packing, and flange gaskets.

Order Item Number 104991



#### CMS 2000 DELIVERY SYSTEMS

### **Online Injector**

The Online Injector can be attached directly to the lantern ring inlet port with a fitting that allows for topping off of the CMS 2000 as needed—without the need to carry additional equipment.

Online Injector Item Number 329880 CMS 2000 Cartridges (14 pieces) Item Number 004559 CMS 2000 Cartridges (29 pieces) Item Number 004543



# Manual Injection System

The Manual Injection System comes in its own case, equipped with the manual hydraulic unit, a three foot hose, a one foot hose, a quart of hydraulic fluid, male and female flow-through fittings, a spanner wrench, and a CMS 2000 volume calculator.

Manual Injection System Item Number 004403



# Automated Injection System

The Automated Injection System offers increased delivery speeds, total portability, and all day power during in-field use. This system provides eight hours of battery-operated hydraulic delivery, automatic cylinder retraction, one-hand operation, and remote control capability. This unit contains the same fittings as the manual unit.

Automated Injection System (115 V) Item Number 004560 Automated Injection System (230 V) Item Number 004561



Equipment and Process	Chesterton Packing	Equipment and Process	Chesterton Packing
Asphalt Plants		Corn Processing	
Asphalt Pumps 600 F.P.M. Asphalt Pumps 1200 F.P.M. Bituminous Tank Agitators	1760, 1400R/(477-1), 1830-SSP 1760, 1400R/(477-1), 1830-SSP 1730SC, 1400R/(477-1), GraphMax	Acid pumps Alkaline pumps Stock pumps	1765, 1760, 1830 1765, 1727, 1730, 1760, 1830 1727, 1730, 1830, 2212, 2211
Asphalt Loading Pumps Emulsified Asphalt Pumps Solvent Pumps	1760, 1400R/(477-1), 1830-SSP 1760, 1400R/(477-1), 1830, GraphMax 1760, 1400R/(477-1), 1830	Cotton Ginning Presses, hydraulic pumps	22K, 23K, 27K
Light Flux Pumps	1765	Cotton Seed Oil Oil pumps	1727, 1730, 1830, 2211, 2212
Auto Assembly Bonderite pumps Paint pumps	1765 1727, 412-W	Hexane pumps Compress, rams	1760, 477-1, 1400R/(477-1), GraphMa 600, 6K, 27K, 22K, 23K
Battery Manufacture		Creosote Treating	
Acid pumps	1760, 1765, 1830	Pressure pumps:	
Hydraulic platen presses	600, 6K, 27K, 22K, 23K	Centrifugal Reciprocating	1400R/(477-1), 1760
<b>Bottling Companies</b> Bottle washer	1730, 1727, 1760, 1765, 1830, 2211	Liquid rods Steam rods	1760, 1724 1760, 1724
	1730, 1727, 1700, 1703, 1030, 2211	Pressure tank door gaskets	1727, 1730, 1724
Breweries Air compressor	1730, 1400R, 1727, 1760, 1830	Dairies	, .,
Ammonia compressor	1400R/(477-1)	Food or milk	1725A, 425, 1935*
Ammonia valves	1400R, 477-1, 1724, 1726	Homogenizers, viscolizers	,,
Liquid ammonia pumps	1400R, 477-1,1730, 412-W, GraphMax	Bottle and can washer pumps	1725A, 425, CMS 2000-FP, 1935*
Corn syrup pumps Brine pumps	1730, 412-W 1730, 412-W, 2212	Distilleries (also see Breweries)	
Beer pumps	1730, 412-W, 425, 1725A, 1935*	Whiskey pumps	1725A, 425, 1935*
Stock pumps	1760, 1730, 412-W, 1830-SSP, 2211, 2212	Rinse pumps Slop, mash pumps:	1725A, 425, CMS 2000-FP, 1935*
Rinse pumps Slurry pumps	1760, 1730, 412-W, 1765, 1830 1760, 1730, 412-W, 1830-SSP, 2211, 2212	Centrifugal	1725A, 425, CMS 2000-FP, 1935*
Caustic rinse pumps	1760, 1730, 412-W, 1830-331, 2211, 2212	Reciprocating	1725A, 425, 1935*
Storage tanks	185, 289	Evaporating drum driers	1724, 1730SC
Feed water treatment tanks	185, 289	Elevator Repair and Manufacturing	
Cookers and kettles	184, 185, 1724, 425, 1935*	Hydraulic jack (ram)	600, 6K, 27K, 22K, 23K
Brick Manufacturing		Farm Machinery (repairs, earthmoving)	
Oven door gaskets Steam pumps - rods	289,160, 161, 162 1400R/(477-1), 1724, 1760	Hydraulic rams and rods	600, 6K, 27K, 22K, 23K
Tunnel kiln pushers	600, 22K, 23K, 27K	Fertilizer Plants (also see and include recommendations for Fish Oil and Meal)	4775 4770 4020
Sludge pumps	1730,1727, 2212	Acid pumps	1765, 1760, 1830
Chemical Plants	.,,,,,,,,,,,,,,,,,,,,,,,,,,,,,,,,,,,,,,	Fish Oil and Meal	4745 4740 4000
Mild chemicals pH 5 to 9	1760, 1730, 1727, 1830, 2211, 2212	Acid pumps Caustic wash pumps	1765, 1760, 1830 1765, 1727, 1730, 1830
Strong acids pH 1 to 4	1700, 1730, 1721, 1030, 2211, 2212	Fish pumps:	1703, 1727, 1730, 1030
Valves & reciprocating	1724, 1765, 1726	Centrifugal	1727, 1730, 2212
Centrifugals Strong caustics pH 10 to 14	1760, 1765, 1724, 1830	Reciprocating	1727, 1730, 1760, 1830-SSP
Valves & reciprocating	1724, 1765	Cooker, retort gaskets	289, 184, 185
Centrifugals	1765, 1760, 1724, 1830	Food Processing (also see Meat Packing)	4745 47254 425 42254
Solvent pumps	1765, 1727, 1730, 1760, 1830	Blood cookers Food pumps:	1765, 1725A, 425, 1935*
Sheet Packings:		Centrifugals	1725A, 425, CMS 2000-FP, 1935*
Tank and door gaskets: Regular	185, 289	Reciprocating	1725A, 425, 1935*
Solvents	184, 185	Cooker or retort gaskets	289, 184, 185
Cold oils	124, 140	Ammonia compressors Ammonia valves	1400R/(477-1) 1724, 1400R/(477-1), 1726
Acids Alkalies	459, 359, 199, 184, 185, ECS-T 459, 359, 199, 184, 185, ECS-T	Mixers	1725A, 425, 1935*
Hot solvents	459, 199, 184, 185, ECS-T	Gaskets	184, 185
Steam	459, 359, 199, 457, 455	Forging Plants	
Coal Mines		Steam hammer rods:	
Centrifugal pumps	1730, 1727, 1830-SSP, 2211, 2212	End rings	1724, 477-1
Plunger pumps	600, 22K, 23K, 27K	Balance	600
Strip mine shovels, jacks	600	Furniture Manufacturing	C00 27V
Cold Storage	44000//477 -:>	Backbenders Steam chest gaskets	600, 27K 289, 1600
Ammonia compressors Ammonia valves	1400R/(477-1) 1400R/(477-1) 1724 1726	Steam thest gaskets	207, 1000
VIIIIIOIIIa Aaing2	1400R/(477-1), 1724, 1726	NOTE: 1400R/(477-1) — Combination sets of 1400R with *Europe only.	477-1 as anti-extrusion rings.



Equipment and Process	Chesterton Packing
Gas Manufacturing	
Ammonia solutions Ammonia valves Crude Oil Exhauster shafts Fuels and gas oil Gas tar, tar water Generator ash and clinker doors Hot valves:	1400R/(477-1), 1727, 1730 1400R/(477-1), 1724, 1726 1400R/(477-1), 1727, 1730, 2211 1400R/(477-1), GraphMax 1400R/(477-1), 1727, 1730 1400R/(477-1), 1727, 1730, GraphMax 289
Generator to carburetor  Naphthalene Oil splash lubricated engines Purifier box cover and door seals Seal, box and scrubber	5300/5600, GTP, 1600, 1400R/(477-1) 1400R/(477-1), GraphMax 1400R/(477-1), 1727, 1730 289 1727, 1730, 2212
Greenhouses (also see Power Generating Pla	nts)
Humidifier centrifugals	1727, 1730, 1830
Gold Mines Reciprocating sludge pumps Reciprocating slime pumps Centrifugals Acid pumps	1765, 1760, 1830-SSP, 2211 1765, 1760, 1830-SSP, 2211 1765, 1760, 1730, 1727, 1830, 2211 1765, 1760, 1830
Hospitals (also see and include Power Generating Plants recommendations)	
Ammonia compressor Expansion joints Fire pumps — Centrifugals Feed and vacuum pumps	1400R/(477-1) 1724 1400R/(477-1), 1727, 1730, 1760, 1830 1400R/(477-1), 1760, 370, 1830
Sterilizers, autoclaves (gaskets)	185, 289
Junk Yards Hydraulic reciprocating oil pumps Body baling press	600, 27K 600, 6K, 27K, 22K, 23K
Laundry – Dry Cleaning (also see Power Gen	erating Plants)
Filter cloth gasket Solvent pump Soap pump Air compressor Flat work ironer, mangles, presses	140 1765, 1727, 1730, 1760, 1830 1765, 1727, 1730, 1760, 1830 1730, 1727, 1760, 1830, 370 1730SC
Loading Platforms and Equipment	
Rams	600, 6K, 27K, 22K, 23K
Lumber Operations Shotguns, feed engines, riggers, winches donkey engines, log turners, loaders Use end rings Balance of set Also recommended	477-1, 1724 1730SC, 2212 600, 27K
Meat Packing	
Crackling press Hydraulic pumps Blood cookers Tree washer pumps Cookers, dryers, blenders Cookers, dryers-gaskets Stock liquor pumps	600, 6K, 27K, 22K, 23K 600, 8000 1725A, 425, 1935* 1727, 1730, FDA 1725A, 425, 1935* 1727, 1730, FDA 1725A, 425, 1935* 289 1765, 1760

Equipment and Process	Chesterton Packing
Metal Casting	
Quench — oil pumps	1727, 1730, 2211
Hydraulic pumps	1727, 1730, 600, 1760
Accumulators	600, 6K, 27K, 22K, 23K
Hydraulic rams	600, 6K, 27K, 22K, 23K
Oil Refineries	
For critical installations where mechanical seals a conditions, or where economy requires minimum made from our range of <i>Chesterton Mechanical</i> solvent vapors, solvent charges, solvent oils, prop recommendations for soft packings are as follows	loss of fluids, selection should be Seals. In this category of fluids are ane, butane and the like. Other
Mild chemicals — pH 5 to 9 Strong acids pH 1 to 4	1727, 1730, 1760, 1830, 2211, 22
Valves and reciprocating	1724, 1760
Centrifugals	1765, 1760, 1724, 1830
Strong caustics pH 10 to 14	17 63, 17 66, 172 1, 1636
Valves and reciprocating	1765, 1724, 1760
Centrifugals	1724, 1760, 1830
Oil Refineries	
Gasoline, Lubricating Oils, Light Fuel Oils:	
up to 230°C (450°F)	1400R/(477-1), 1724, 1727, 1730, 1760, 1830
over 230°C (450°F)	1400R/(477-1), 370
Hot crude charge pumps and hot oil	:==:=\\:::::::::::::::::::::::::::::::
pumps: over 200°C (400°F)	
when flushed	1400R/(477-1), 370
Note: deep boxes over 6 rings require	
special bottom bushings	
Control valves, chemical valves:	
to 260°C (500°F)	5800, 5800E, 5800T, 1622, 1400R/(477-1) GTP/5600, 1724, 1726
over 260°C (500°F)	5800, 5800E, 1622, 1400R/ (477-1), GTP/5600
Block valves, chemical	1622
Steam valves:	
High temperature	1400R/(477-1), GTP, 1601
Condensate centrifugal pumps	1400R/(477-1), 370, 1830
Cooling tower acid pumps	1727, 1730, 1760, 1830
MEK Unit Filters	1400R/(477-1), 1724, 5300
Asphalt:	
Reciprocating pump rods, steam end	1760, 1730SC, 1724, 2212
Air compressor	1730, 1727, 1760, 1830
Refrigeration	1400R/(477-1), 1760, 370
Power Plant (see Power Generating Plants)	
Sheet Packings	440.455.45-
Cold oils	140, 455,457
Hot solvents	184, 185, ECS-T
Acids	184, 185, ECS-T
Caustics	459, 199, 184, 185, ECS-T
Steam Conoral numero	459, 199, 457, 455
General purpose	455, 457
Gaskets:	140 455 457
Regular Solvents, chemicals	140, 455, 457 184, 185, ECS-T
Paint Manufacturing	
	1727, 412-W
Paint pumps	The state of the s
Paint pumps Solvent pumps	1760, 1730, 1727, 1830



Equipment and Process	Chesterton Packing	Equipment and Process	Chesterton Packing
Paper and Pulp Mills		Phosphate Mines	
Control valves to 260°C (500°F)	5800, 5800T, 1724,	Phosphate centrifugal pumps	1730, 1727, CMS 2000, 2211
Mild chemicals — pH 5 to 9	412-W, 1730, 1727,	Acid pumps	1724, 1765, 1760
mid chemicals ph 5 to 5	1830, 2211, 2212	· ·	1724, 1703, 1700
trong acids — pH 1 to 4:	1760, 1765, 1830	Piano Manufacturing	
Valves and reciprocating	1400R/(477-1), 1724, 1760	Platen press rams	1760, 477-1, 477-1T
Centrifugals (also seals)	1730, 1760, 1727,	Hydraulic pump and accumulator	1760, 477-1, 477-1T
Centinugais (aiso seais)			
	1400R/(477-1T), 1830	Plastic Moulding	
trong caustics — pH 10 to 13:	14000//477 1) 1724 1770	Rams of press	1760, 477-1, 477-1T
Valves and reciprocating	1400R/(477-1), 1724, 1760	Hydraulic pump and accumulator	1760, 477-1, 477-1T, 1830
Centrifugals	1730, 1760, 1727,	Plywood Manufacturing	
	1400R/(477-1T), 1830	Curing press	1760, 477-1, 477-1T
heet Gaskets:		Lathes	1760, 477-1, 477-11 1760, 477-1, 477-1T
Steam and general	455, 459, 457		
Caustics	ECS-T, 459, 185	Hydraulic pump and accumulator	1760, 477-1, 477-1T, 1830
Acids	ECS-T, 459, 185	Potteries	
Water	100, 175	Glaze pumps, pottery slip	1765, 1724, 1730, 1727, 2212
tock pumps, Jordans, Claflins	370, 1730, 1760, 1727,	Soup pumps (plunger)	1760, 477-1, 477-1T
	GraphMax 1400R/(477-1T),	Soup pumps (plunger)	1700, 477-1, 477-11
	1830-SSP, 2211, 2212	Power Generating Plants (For All Industri	es)
lydropulpers, hydrofiners	370, 1730SC, 1760, 1727,	Steam valves:	
lydropurpers, flydrofffiers	GraphMax,1400R/(477-1T),	High temperatures	GTP/1600, 1600, 1400R, 477-1
		under 260°C (500°F)	1724, 1601, 1400R, 477-1
	1830-SSP, 2211, 2212	Isolating valves	GTP, 1601, 1400R, 477-1, 1726
efiners, stock chests	1730, 1760, 370, GraphMax,		
	1400R/(477-1T), 1830-SSP, 2211, 2212	Soot blower	5700B
Vhite water pumps	1730, 1760, 1727, GraphMax,	Stokers	1600, 1400R/(477-1)
	1400R/(477-1T), 1830-SSP, 2211, 2212	Ash sluice pumps:	
Vhite liquor pumps	1760, 1727, 1400R/(477-1T),	Bottom ring	1740, 477-1
	1765, GraphMax	Balance	1730, 1727, 1760, 1400R, 2211, 221
Black liquor pumps (also seals)	1400R/(477-1T), 1760, GraphMax	Condensate pumps	1760, 1400R/(477-1), 370, 1830
Green liquor pumps (also seals)	1760, 1400R/(477-1T), 370,	Circulating and cooling pumps:	1760, 477-1, 1730, 1727,
sreeminguor pumps (uiso seuis)	GraphMax	3 31 1	412-W, 1830, 2211, 2212
Bloach liquor numps	1765	Boiler feed pumps	370, 1400R/(477-1), 1830
Bleach liquor pumps	1765	Fuel oil service	1400R/(477-1), 1760, 1730, 1830,
Chlorine pumps		r der on service	2211, 2212
vaporators	1760, 1400R/(477-1T), 1765,	Transfer pumps	1400R/(477-1), 1760, 1730,
	GraphMax	italistet puttips	
Sulphate and soda, digester	1760, 1765	Add D. D. C	1830, 2211, 2212
ulphate digester top gland	1760, 1765	Milton-Roy or Proportioneers	
ulphate acid, digester	1760, 1765	Chemical Injectors:	
ime slurry	1400R, 1760, GraphMax	Acid	1724, 1760
odium chlorate	1765	Alkalines	1724, 1760
lydraulic pumps, accumulator	1724, 1760	Sheet gasket services	455, 457, 459, ECS-T, 199
old water rods	1724, 1760	Heat exchanger gaskets	252, 459, 199
old water shafts	1730, 1727, 1760, 412-W,		
old water sharts	1830-SSP, 2211, 2212	Rolling Mills	
la alcat aurim dan		Cooling systems: Centrifugal pumps —	
ocket grinder	412-W, 1730	Coolant, booster, balance, filter:	
law acid pumps	1765	Oil	1724, 1760, 1830
Aixers, bleach dept	1765	Water	1730, 1727, 412-W,
ligh density stock pump	1730, 1760, 370, GraphMax,		CMS 2000, 1830
	1400R/(477-1T), 1830-SSP, 2211, 2212	Geared pumps	1760, 1400R/(477-1), 1830
Orying cylinder box	1730	Valves:	., 55, 1 15510 (17, 17, 1650
/acuum pumps	1730, 370, 1830-SSP	Oil	GTP/1600, 1600, 477-1
Pharmaceutical		Water	GTP/1600, 1600, 477-1
726 Control valves, to 260°C (500°F)	GTP, 1724, 5800, 1726	Heat exchanger:	252 452 453
team valves	GTP, 1724, 1600, 1400R	Head gaskets	252, 459, 199
umps:		Oil gaskets	252, 459, 199
Neutral liquids	1727, 1725A, 1765, 1730, 1935*, 425,	Remelt Dept. — casting pit rams	600, 6K, 22K, 23K
•	1830, 2211, 2212	Pumps – furnace, casting pit, balester,	
Liquids subject to discoloration	1727, 1725A, 1765, 1730, 425, 1935*	cut-off saw	1760, 477-1, 1730
Acids	1727, 1723A, 1763, 1730, 423, 1933 1765, 1724, 1760	Sump pump, boring machining pump	1760, 1730
		Valves	GTP/1600, 1600, 1400R, 477-1
Alkalies	1760, 1765	Pump House:	311/1000, 1000, 170011, 4//-1
Solvents	1724, 1730, 1727, 1760, 1830		1720 477 1 1770 14000 1727
		Fire pump	1730, 477-1, 1760, 1400R, 1727
			4000 6 111 001:
Kettle gaskets: Glass joints	184, 185		1830, GraphMax, 2211, 2212
	184, 185 185	Turbine pumps, condensate, water	1830, GraphMax, 2211, 2212 1730, 477-1, 1760, 1400R, 1727, 1830, 2211, 2212



Equipment and Process	Chesterton Packing
Rolling Mills	
Propane Plant:	
Valves	GTP/1600, 1724, 1400R,
	477-1
Compressor	1760, 1724
Rotary displacement meter,	
control valves	GTP/1600, 1724, 5800
Sewage Disposal:	1720 1770 2211 2212
Sewage	1730, 1760, 2211, 2212,
Circulating	CMS 2000, 1727, 1830 1730, 1760, 2211, 2212,
Circulating	CMS 2000, 1727, 1830
Extrusion:	CM3 2000, 1727, 1030
Leveller rams	600, 6K, 27K, 22K, 23K
Hydropress	1760, 1730, 6K, 22K, 23K
Tube Dept.:	
Embosser, bridal assembly jacks	6K, 22K, 23K
Draw bench, tube pointer pumps	1760
Slitter pumps	1760,1730
Hot Mill, Tandem Mill jacks	6K, 27K
Rubber Manufacturing	
Rams of platen presses	600, 6K, 27K, 22K, 23K
Press pullbacks	600, 6K, 27K, 22K, 23K
Hydraulic pumps and accumulators	600, 22K, 23K, 27K
Solvent pumps	477-1, 1400R, 1760, 1830
Solvent cement mixers Mills, crackers:	1730, 1740, 1760, 2211, 2212
Steam end	1601
Water end	1760, 1727, 1730
Calenders:	
Steam end	1724, 477-1
Water end	1760, 1727, 1730, 1830
Air compressors	1730, 1727, 1760, 1400R, 1830
Steam valves:	
High temperatures	GTP/1601, 1601, 477-1, 1400R
under 260°C (500°F)	GTP/1601, 324, 1601, 1724,
Pagulator valvos	477-1, 1400R 5800, GTP/5600, 1724, 1601
Regulator valves De-vulcanizers	1600, 1601
Pipe flange gaskets	252, 459, 199, ECS-T
, , , ,	252, 155, 155, 155
Sewage Disposal	1720 1760 1727 CMC 2000
Centrifugal pumps	1730, 1760, 1727, CMS 2000, 1830-SSP, 2211, 2212
Sludge pump (plunger type)	600, 1760, 1727, 1730
Mudhog pump	1727,1730, 2211, 2212
Sump pumps:	., 21,1130,2211,2212
Acid	1765, 1724, 1760, 1830
Alkalines	1724, 1765, 1760, 1830
Water valves	477-1, 1400R, 1724, GraphMax
	•

Equipment and Process	Chesterton Packing
Ships and Shipyards	
Condenser pumps	1760, 1730, 1727, 412-W, 1830
Condensate pumps	370, 1760, 1400R/(477-1), 1830
Chemical transfer pumps	1724, 1765, 1760, 1830,
Transfer pumps (neutral products)	1760, 477-1, 1730, 1727,
	1400R, 1830, 2211, 2212
D. I	GraphMax
Discharge pumps	1760, 477-1, 1730, 1400R,
Pure water pumps	1830, GraphMax 1730, 1765, 1724, 1760, 1830
Chemical injection pump	1765, 1724, 1760
Boiler feed pumps	370, 1400R/(477-1), 1830
Stern tube	329, 412-W
Rudder post	329, 412-W
Salt water pumps	1760, 1730, 1727, 2211, 2212
	412-W, 1830
Hydraulic pumps (cent.)	1760, 477-1, 1730, 1830
Ballast and bilge pumps	1760, 1730, 1727,
Fire records	412-W, 1830
Fire pumps	1730, 1760, 1400R/(477-1), 1727, 1830
Fuel and lube oil pumps	1727, 1630 1730, 1760, 1400R/(477-1),
i dei and idbe on pumps	1730, 1700, 140017 (477-17,
Steam:	1727, 1030
High temperature valves to	
650°C (1200°F)	GTP/1600, 1601, 1400R
Medium temperature valves to	
260°C (500°F)	GTP/1600, 1601, 1400R, 477-1
Low temperature valves	GTP/1600, 1724, 477-1, 1601, 1400R
Reciprocating pumps	1760, 1724
Gaskets:	104 105 FCC T 450 100
Fuel, chemical hatches Steam	184, 185, ECS-T, 459, 199 459, 199, 252, 455, 457
Water	100, 450
Diesel oil	140, 455, 457
Soan Making (Generally follow the same	recommendations as for Chemical Plants)
Other suggestions: Toothpaste, shampoos,	recommendations as for chemical Fiances
deodorants, hair conditioners	
(slow speed pumps)	1724, 1725A, 425, 1935*
Agitator shafts	., 2 ., ., 251., .25, ., .,
Highly acid	1765, 1724
Highly caustic	1765, 1760, 1724, 1830
Neutral	1730, 1760, 1727, 2211, 2212, 1830
Solder Manufacturing	
Rams extruding presses	600, 6K, 27K, 22K, 23K
<u>.</u>	,,,
Soy Bean Oil Rams of compressors	1760, 1740, 1724
Hydraulic pumps	600, 6K, 27K, 22K, 23K
Hexane pumps	1400R/(477-1), 1760, 1830
Oil pumps	1400R/(477-1), 1760, 1630
Lk.	1727, 1830
Rotary driers	1730, 1727, 1830
Chandler drilling machine	1730, 1727
Stone, Crushed	
Air compressor	1730, 1760, 1830
Asphalt pump	1400R/(477-1), 1760, 1830
Centrifugal sludge pumps	1730, 1727, 1760, CMS 2000,
	1830, 2211, 2212
Clear water pump	412-W, 1730, 1830, 2211, 2212
Fuel oil pump	1400/(477-1), 1730, 1760, 1830



Equipment and Process	Chesterton Packing	Equipment and Process	Chesterton Packing
Raw Sugar Mill (Cane) (also see and include Power Generating Plant)		Textile Mills (also see and include Power Generating Plant)	
Cleaning Plant:		Steam valves	GTP/1600, 1600, 1400R, 477-1
Mud pumps	1730, 1727, 1400R/(477-1)	Control valves	GTP/5600, 5800, 1600, 1400R,
Water pumps	1730, 1760, 1727, 1400R/		477-1, 1724
	(477-1), 1830	Air compressor	1730, 1760, 1830
Lime slurry pumps	1760, 1400R/(477-1)	Dry cans, slasher	1730, 1727, 1760
Crushing Plant:	17 00) 1 10010 (177 17	Pumps:	1730, 1727, 1700
Raw juice pumps	1730, 1400R/(477-1), 1760,	Humidifier	1727, 1730, 1760, 1400R/
nuw Juice pumps	1727, 1830, 2211, 2212	Tumumer	(477-1), 1830
Water pumps	1730, 1400R/(477-1), 1760,	Circulating	1727, 1730, 1760, 1400R/
water pumps	1727, 412-W, 1830	Circulating	(477-1), 1830
Condensate pumps	1730, 1400R/(477-1), 1760,	Screen	1727, 1730, 1760, 1400R/
condensate pumps	1730, 140017 (477-17), 1700,	Scient	(477-1), 1830
Accumulator	477-1, 1760	Filtrate	1727, 1730, 1760, 1400R/
Boiling House:	4//-1, 1/00	riitiate	(477-1), 1830
Clarified juice pumps	1400R, 1725A, 1730, 425, 1935*	Size – starch	1400R/(477-1), 1760, 1830
Claimed Juice pumps	412-W, 1760		
Courant country morning	*	Size – acrylic	1724, 1727, 1730, 1765
Sweet water pumps	1400R, 1725A, 425, 1760, 1935*	Dye	1724, 1765, 1760
Molasses pumps	1400R, 1725A, 425, 1760, 1935*	Bleach	1765, 1724, 1760
Massecuite pumps	1730, 1727, 1760	Textile Finishing and Dyeing	
Salt water	1760, 1727, 1730, InnerLube,	Service and Metering Pumps:	
	412-W, 1830	Sulphuric acid	1724, 1765
Caustic soda	1760, 1400R/(477-1), 1830	Hydrochloric acid	1724, 1765, 1760
Limed juice	425, 1725A, 1760, 1730, 1935*	Acetic acid	1724, 1765, 1760, 1400R
Hot syrup	425, 1935*	Hydrogen Peroxide (90%)	1724, 1765
Remelt sugar	1725A, 425, 1935*	Sodium Hydroxide (caustic soda)	1760, 1400R/(477-1), 1765, 1830
White Sugar Refining		Cloth heat treating	1700, 140017 (477-1), 1703, 1830
Melter House:		(formaldehyde – textile resins)	1724, 1765
Mingler glands	1725A, 425, 1400R, 1935*	Bleaching — sodium hypochlorite	1724, 1765
Centrifugal mixer glands	1725A, 425, 1400K, 1935 1725A, 425, 1400R, 1935*	Sizing — sodium sillcate	1730, 1727, 1760, 1830
Aflination syrup	1725A, 425, 1400R, 1935*	Steam valves on continuous service	GTP/1600, 1600, 1400R, 477-1
		Drying cylinders — end of journals	
Melter liquor pumps Filter House:	1725A, 425, 1400R, 1935*	Diaphragm motor valves	459, 455, 457 122-NN
Clarifier liquor pumps (treated)	1704 1765 1760 1400D		
	1724, 1765, 1760, 1400R	Bailing presses	600, 6K, 27K, 22K, 23K
Carbonation liquor pumps	1760, 1727, 1730,1400R, 1765	Thermo Plastics (see Plastic Moulding)	
Filter press, rotary and sluicing pumps Press cake slurry pump	1760, 1727, 1730, 1400R 1724, 1760, 1765	Utilities (see Power Generating)	
Lime slurry pump	1760, 1400R/(477-1)		
Activated carbon slurry pump	1730, 1727, 1760, 477-1, 1400R	Veneer (see Plywood)	
Filter medium slurry	1760, 370, 1730, 1400R, 2211, 2212	Water Works	
(diatomaceaous earth)		Water Works:	
Acid pump — dilute	1760, 1765, 1730	Plunger pumps	1730, 1760, 600
Acid pump — concentrated	1724, 1765, 1760	Centrifugal pumps	1730, 1760, 1830, 412-W
Pan House:		Water treating pumps	1750, 1700, 1050, 412 W
Vacuum pan circulator glands	1730, 1727, 1760	Chlorine	1724, 1765
Evaporator pumps	1730, 1727, 1760	Caustic	1724, 1763
Crystallizer glands	1730, 1727, 1765, 1760	Acids	1724, 1765
Centrifugal mixer glands	1730, 1727, 1760		•
Liquor, syrup, and remelt pumps	1725A, 425, 1760, 1730, 1935*	Water valves	1724
Magma pumps	1760, 1724	Drinking water and potable water	42E 172EA
Scale treatment pumps (caustic)	1760, 1724 1760, 1765, 1724, 1400R	Pumps	425, 1725A
Scale treatment pumps (acid)	1765, 1724, 1730, 1760	Valves	425
Condensate water pumps	1730, 1724, 1736, 1736 1730, 1727, 1400R/(477-1), 370	Whiskey Manufacturing (see Distilleries)	
Commercial liquor pumps	1760, 1725A, 425, 1935*	Wines (see Distilleries)	
CO <sub>2</sub> pumps	370, 1400R/(477-1), 1760	Wines (see Distilleries)	
Salt water pumps	1760, 1730, 1727, 2211, 2212,	Wire Manufacturing	
and the second s	412-W, 1830	Continuous vulcanizers	1724, 324, 1600, 477-1
	·	Wood Production (see Lumber Operation	ns)
		our rounction (see Eurineer operation	1





#### Global Solutions, Local Service

Since its founding in 1884, the A.W. Chesterton Company has successfully met the critical needs of its diverse customer base. Today, as always, customers count on Chesterton solutions to increase equipment reliability, optimize energy consumption, and provide local technical support and service wherever they are in the world.

Chesterton's global capabilities include:

- Servicing plants in over 113 countries
- Global manufacturing operations
- More than 500 Service Centers and Sales Offices worldwide
- Over 1200 trained local Service Specialists and Technicians

Visit our website at chesterton.com

Ahlstrom™ is a trademark of Sultzer:

ARG™ is a trademark of American Refining Group, Inc.
Fisher\* is a registered trademark of Emerson Electric Co.
Mark One™ and Valletk\* are registered trademarks of Flowserve Management Company
Masonelian\* is a registered trademark of General Electric Co.
SpiralTrac™ is a trademark of EnvrioSeal Engineering Products Ltd.
1724, GraphMax™, Steel Trap™, SuperSet™, WedgeSeal™, and Multi-Lon™
are trademarks of A.W. Chesterton Company.
DualPac\* is a registered trademark of A.W. Chesterton Company.



### Chesterton ISO certificates available on chesterton.com/corporate/iso

Technical data reflects results of laboratory tests and is intended to indicate general characteristics only. A.W. Chesterton Company disclaims all warranties express or implied, including warranties of merchantability and fitness for a particular purpose. Liability, if any, is limited to product replacement only. Any images contained herein are for general illustrative or aesthetic purposes only and are not intended to convey any instructional, safety, handling or usage information or advice respecting any product or equipment. Please refer to relevant Safety Data Sheets, Product Data Sheets, and/or Product Labels for safe use, storage, handling, and disposal of products, or consult with your local Chesterton sales representative.

© 2020 A.W. Chesterton Company.

Registered trademark owned by A.W. Chesterton Company
in USA and other countries, unless otherwise noted.

Distributed by:

